




aerospace climate control electromechanical filtration fluid & gas handling hydraulics pneumatics process control sealing & shielding





# AC890/AC890PX Series Modular AC Drives





2 rue René Laennec 51500 Taissy France Fax: 03 26 85 19 08, Tel : 03 26 82 49 29

# **Table of Contents**

| Торіс                   |   | Power Range       | Page |
|-------------------------|---|-------------------|------|
| Introduction            | Introduction to Parker Hannifin               |                   | 3    |
|                         | Service and support                           |                   | 7    |
|                         | AC drives range overview                      |                   | 11   |
| AC890                   | AC890 modular systems drive                   | 1 to 1500 HP      | 13   |
|                         | Specifications                                |                   | 16   |
|                         | Connection Diagram                            |                   | 17   |
|                         | Active Front End - Regenerative Drives        |                   | 18   |
|                         | Dimensions                                    |                   | 24   |
| AC890PX                 | AC890PX modular high power drive              | 150 to 600 HP     | 27   |
|                         | Specifications                                |                   | 30   |
|                         | Part number key                               |                   | 33   |
| Accessories and         | Accessories and options AC890 and AC890PX     | All               | 34   |
| Options                 | Dynamic braking options AC890 and AC890PX     |                   | 43   |
|                         | Software tools                                |                   | 45   |
|                         | EMC filters                                   |                   | 46   |
|                         | Input and output reactors                     |                   | 47   |
| Additional Capabilities | Grid Tie Inverters and Mobule Hardened Drives |                   | 48   |
| Motors                  | AC Inverter and Vector Duty Motors            | 2 to 64 Nm        | 49   |
|                         | NX Servo Motors and TMW Torque Motors         | 1200 to 22,100 Nm | 50   |

### WARNING - USER RESPONSIBILITY

FAILURE OR IMPROPER SELECTION OR IMPROPER USE OF THE PRODUCTS DESCRIBED HEREIN OR RELATED ITEMS CAN CAUSE DEATH, PERSONAL INJURY AND PROPERTY DAMAGE.

This document and other information from Parker Hannifin Corporation, its subsidiaries and authorized distributors provide product or system options for further investigation by users having technical expertise.

The user, through its own analysis and testing, is solely responsible for making the final selection of the system and components and assuring that all performance, endurance, maintenance, safety and warning requirements of the application are met. The user must analyze all aspects of the application, follow applicable industry standards, and follow the information concerning the product in the current product catalog and in any other materials provided from Parker or its subsidiaries or authorized distributors.

To the extent that Parker or its subsidiaries or authorized distributors provide component or system options based upon data or specifications provided by the user, the user is responsible for determining that such data and specifications are suitable and sufficient for all applications and reasonably foreseeable uses of the components or systems.

#### **OFFER OF SALE**

The items described in this document are hereby offered for sale by Parker Hannifin Corporation, its subsidiaries or its authorized distributors. This offer and its acceptance by the provisions stated in the detailed 'Offer of Sale' which is available upon request.





2 rue René Laennec 51500 Taissy France Fax: 03 26 85 19 08, Tel : 03 26 82 49 29

# Parker Hannifin

### The global leader in motion and control technologies and systems

#### Global Partnerships Global Support

Parker is committed to helping make our customers more productive and more profitable through our global offering of motion and control products and systems. In an increasingly competitive global economy, we seek to develop customer relationships as technology partnerships. Working closely with our customers, we can ensure the best selection of technologies to suit the needs of our customers' applications.

#### Electromechanical Technologies for High Dynamic Performance and Precision Motion

Parker electromechanical technologies form an important part of Parker's global motion and control offering. Electromechanical systems combine high performance speed and position control with the flexibility to adapt the systems to the rapidly changing needs of the industries we serve. aerospace climate control electromechanical filtration fluid & gas handling hydraulics pneumatics process control sealing & shielding







#### About Parker Hannifin Corporation

With annual sales exceeding \$10 billion in fiscal year 2010, Parker Hannifin is the world's leading diversified manufacturer of motion and control technologies and systems, providing precisionengineered solutions for a wide variety of mobile, industrial and aerospace markets. The company employs approximately 55,000 people in 46 countries around the world. Parker has increased its annual dividends paid to shareholders for 54 consecutive years, among the top five longestrunning dividend-increase records in the S&P 500 index. For more information, visit the company's web site at http://www.parker.com, or its investor information site at http:// www.phstock.com





2 rue René Laennec 51500 Taissy France Fax: 03 26 85 19 08, Tel : 03 26 82 49 29

# **Electromechanical Automation**

Global products with local manufacturing and support

#### **Global Product Design**

Parker Hannifin has more than 40 years' experience in the design and manufacturing of drives, controls, motors and mechanical products. With dedicated global product development teams, Parker draws on industry-leading technological leadership and experience from engineering teams in Europe, North America and Asia.

#### **Local Application Expertise**

Parker has local engineering resources committed to adapting and applying our current products and technologies to best fit our customers' needs. Parker's engineering resources also extend to the development and manufacture of complete systems for continuous process and motion control applications.

#### Manufacturing to Meet Our Customers' Needs

Parker is committed to meeting the increasing service demands that our customers require to succeed in the global industrial market. Parker's manufacturing teams seek continuous improvement through the implementation of lean manufacturing methods throughout the process. We measure ourselves on meeting our customers' expectations of quality and delivery, not just our own. In order to meet these expectations, Parker operates and continues to invest in our manufacturing facilities in Europe, North America and Asia. This allows us to minimize transportation time and cost and to be able to respond more quickly to customer needs.

#### Worldwide

Electromechanical Automation Manufacturing Locations

#### North America

Charlotte, North Carolina Rohnert Park, California Irwin, Pennsylvania New Ulm, Minnesota

#### Europe

Littlehampton, UK Dijon, France Offenburg, Germany Milan, Italy

#### Asia

Shanghai, China Chennai, India

# **SSD Drives Division Manufacturing**

Parker SSD drive products are manufactured globally to provide our customers with quality products at a competitive price point. In addition to factory-direct support, Parker provides sales assistance and local technical support through a group of dedicated sales teams and a network of authorized systems integrators, field service engineers, and technical distributors across the globe. For contact information, please refer to the Sales Offices listed on the back cover of this document or visit www.parker. com/ssd



Charlotte, NC





Littlehampton, UK



Shanghai, China



Dijon, France




Chennai, India



# Solutions to Improve Productivity, Increase Flexibility and Save Energy

# Process Productivity and Reliability

Parker brings together the technology and experience required for continuous process applications across many industries. AC and DC variable speed drive products combined with application-specific function blockbased configuration software ensure precise speed control and reliable performance. Parker combines more than 30 years of adjustable speed drive application experience with a global sales and support network to help you increase productivity and efficiency.



| nd Reliability                          | AC Drives    | DC Drives    | Direct Drive<br>Motors | Servo Drive<br>Motors |
|---|--------------|--------------|------------------------|-----------------------|
| Converting machinery                    | ACI          | DCI          | Direct I<br>Motors     | Serv<br>Mot           |
| Folding, gluing, stiching and collating | $\checkmark$ | $\checkmark$ |                        | $\checkmark$          |
| Coating, laminating and foil stamping   | $\checkmark$ | $\checkmark$ | $\checkmark$           | $\checkmark$          |
| Slitting, cutting and rewinding         | $\checkmark$ | $\checkmark$ | $\checkmark$           | $\checkmark$          |
| Plastics processing machinery           |              |              |                        |                       |
| Plastic extrusion                       | $\checkmark$ | $\checkmark$ | $\checkmark$           |                       |
| Injection moulding                      | $\checkmark$ |              | $\checkmark$           | $\checkmark$          |
| Thermal forming                         | $\checkmark$ |              | $\checkmark$           | $\checkmark$          |
| Wire and cable                          |              |              |                        |                       |
| Wire and cable manufacturing            | $\checkmark$ | $\checkmark$ |                        | $\checkmark$          |
| Winding/unwinding                       | $\checkmark$ | $\checkmark$ | $\checkmark$           |                       |
| Extrusion for wire and cable            | $\checkmark$ | $\checkmark$ | $\checkmark$           |                       |
| Printing machinery                      |              |              |                        |                       |
| Web/sheetfed offset                     | $\checkmark$ |              | $\checkmark$           | V                     |
| Flexographic printing                   | $\checkmark$ |              | $\checkmark$           | $\checkmark$          |
| Gravure printing                        | $\checkmark$ |              | $\checkmark$           | $\checkmark$          |
| Shaftless printing                      | $\checkmark$ |              | $\checkmark$           | $\checkmark$          |
| Other industries                        |              |              |                        |                       |
| Paper machinery                         | $\checkmark$ |              | $\checkmark$           |                       |
| Textiles                                | $\checkmark$ | $\checkmark$ | $\checkmark$           | $\checkmark$          |
| Steel production                        | $\checkmark$ | $\checkmark$ | $\checkmark$           |                       |
| Hoists, cranes, and lifts               | $\checkmark$ | $\checkmark$ |                        |                       |
| Automotive test rigs                    | $\checkmark$ | $\checkmark$ | $\checkmark$           | $\checkmark$          |

# **Energy Efficiency and Clean Power**

Parker has developed the technology to maximize the efficient use of energy in industrial, mobile and commercial environments.

#### Hybrid Vehicle Technology

Parker has adapted its electric drive technologies for use in hybrid and electric vehicles, including mass transit, utility trucks, passenger vehicles, and watercraft. Examples include inverters and motor drives, charging systems, export power, and electric motors and generators. For more information, visit http://hev.parker.com

# Energy Savings for Pumps, Fans, and Compressors

Parker has the drive technology to help you realize significant energy savings in the operation of pumps, fans and compressors in both industrial and commercial applications, including:

- Commercial refrigeration
- Water and wastewater treatment
- Building automation
- Industrial processes
- Hydraulic systems



es and

é

#### **Power Generation and Conversion**

Using proven inverter technology, Parker has developed numerous solutions for the conversion of energy for commercial use from a variety of sources, including wind, wave and energy storage devices.



### Motion Control Systems for Total Production Flexibility

Parker's electromechanical automation customers enjoy total production flexibility in their general and precision motion control applications. Complete packaged linear positioning systems, coupled to servo and stepper drives and control, enable our customers to develop a complete motion solution with one partner. Parker provides the products for a wide range of motion needs - power, speed, travel, force - with easy to use controls designed to work on multiple control and communication platforms. Additionally Parker's products can be easily customized to suit specific applications.



|                                  | Mechanical<br>Actuators | Motors and<br>Gearheads | Drives       | Controls     | Ŧ            |
|----------------------------------|-------------------------|-------------------------|--------------|--------------|--------------|
| Assembly machinery               |                         |                         |              |              | IMH          |
| Pick and place                   | $\checkmark$            | $\checkmark$            | $\checkmark$ | $\checkmark$ | $\checkmark$ |
| Lifting                          | V                       | V                       | V            | V            |              |
| Transfer machinery               | $\checkmark$            | $\checkmark$            | $\checkmark$ | $\checkmark$ | $\checkmark$ |
| Automotive assembly              |                         |                         |              |              |              |
| Resistance welding               | $\checkmark$            | $\checkmark$            | $\checkmark$ | $\checkmark$ |              |
| Painting applications            | V                       | V                       | V            | V            | √            |
| Transfer machinery               | $\checkmark$            | $\checkmark$            | $\checkmark$ | $\checkmark$ | V            |
| Packaging machinery              |                         |                         |              |              |              |
| Primary, secondary, tertiary     | $\checkmark$            | $\checkmark$            | $\checkmark$ | $\checkmark$ | $\checkmark$ |
| Handling machinery               | $\checkmark$            | $\checkmark$            | $\checkmark$ | $\checkmark$ | $\checkmark$ |
| Food processing machinery        |                         |                         |              |              |              |
| Processing machinery             | $\checkmark$            | $\checkmark$            | $\checkmark$ | $\checkmark$ | $\checkmark$ |
| Packaging machinery              | $\checkmark$            | $\checkmark$            | $\checkmark$ | $\checkmark$ | 1            |
| Handling machinery               | $\checkmark$            | V                       | $\checkmark$ | $\checkmark$ | $\checkmark$ |
| Material handling systems        |                         |                         |              |              |              |
| Transfer systems                 | $\checkmark$            | $\checkmark$            | $\checkmark$ | $\checkmark$ | $\checkmark$ |
| Pick and place systems           | $\checkmark$            | $\checkmark$            | $\checkmark$ | $\checkmark$ | $\checkmark$ |
| Metal forming machinery          |                         |                         |              |              |              |
| Presses                          | $\checkmark$            | $\checkmark$            | $\checkmark$ | $\checkmark$ | $\checkmark$ |
| Tube bending                     | $\checkmark$            | $\checkmark$            | $\checkmark$ | $\checkmark$ | $\checkmark$ |
| Handling machinery               | $\checkmark$            | $\checkmark$            | $\checkmark$ | $\checkmark$ | $\checkmark$ |
| Machine Tools                    |                         |                         |              |              |              |
| Spindles                         |                         | $\checkmark$            | $\checkmark$ |              |              |
| Ancillary axes                   |                         | $\checkmark$            | $\checkmark$ |              |              |
| Semiconductor machinery          |                         |                         |              |              |              |
| Front end processes              | $\checkmark$            | $\checkmark$            | $\checkmark$ | $\checkmark$ | $\checkmark$ |
| Inspection machinery             | $\checkmark$            | $\checkmark$            | $\checkmark$ | $\checkmark$ | $\checkmark$ |
| Packaging machinery              | $\checkmark$            | $\checkmark$            | $\checkmark$ | $\checkmark$ | $\checkmark$ |
| Lithography                      | $\checkmark$            | $\checkmark$            | $\checkmark$ | $\checkmark$ |              |
| Medical devices                  |                         |                         |              |              |              |
| Device manufacture               | $\checkmark$            | $\checkmark$            | $\checkmark$ | $\checkmark$ | $\checkmark$ |
| Product packaging and dispensing | $\checkmark$            | $\checkmark$            | $\checkmark$ | $\checkmark$ | $\checkmark$ |
| Scanning equipment               | V                       | $\checkmark$            | $\checkmark$ |              |              |
| Pumps and analyzers              |                         | $\checkmark$            | V            |              |              |
| Entertainment                    |                         |                         |              |              |              |
| Theatre and studio automation    | $\checkmark$            | $\checkmark$            | $\checkmark$ | $\checkmark$ |              |
| Simulation and amusement rides   | $\checkmark$            | $\checkmark$            | $\checkmark$ |              |              |
| Ski Lifts and snow-making        |                         | $\checkmark$            | $\checkmark$ | $\checkmark$ | $\checkmark$ |
|                                  |                         |                         |              |              |              |



# Parker SSD Drives Service and Support

### Preventative maintenance

# Improve plant reliability and minimize production losses with Parker SSD.

With over 30 years experience of designing, manufacturing and supporting an extensive range of drives and motors, Parker SSD Drives ideally placed to offer the best possible levels of support to the customers.

With a variety of service and maintenance contracts available to choose from, it is possible to create a custom service package that meets your production needs and ensures that costly downtime is kept to a minimum and plant efficiency is kept at its optimum.



### **Product Repairs**

Any product returned to the dedicated repair facility at our Charlotte NC manufacturing facility undergoes a full visual inspection, professional repair and thorough test. In addition the equipment is updated to the latest relevant build standard and all parts replaced carry a warranty. For urgent situations, we offer an option for quick turnaround.

- Repair using production parts
- Build standard update
- Standard or optional full diagnostic report
- Rapid turn around options




### Training

#### Helping our customers become self-sufficient

Professional product training guarantees that your engineers and technicians are fully conversant and confident with the equipment that controls your process. With a number of different classroom and web-based courses running throughout the year covering all aspects of our drives range and meeting the specific needs of designers, programmers and maintenance staff, Parker SSD Drives provides its customers with the necessary skills to enable them to support their own equipment without the need of external assistance. If it is not convenient to travel to our training facility in Charlotte NC, we will come to you. Ask about our custom on-site training programs.

For a full list of currently available courses, please visit our website or ask your local territory manager.





# Parker SSD Drives Service and Support

### Field Service and Commissioning

A dedicated team of Parker SSD field service engineers strategically located across the country are available for on-site services.

- System and drive commissioning and start-up
- Repair and replacement of components
- Preventative maintenance audits
- Software updates and upgrades
- Drive and PLC programming

#### Call (704) 583-8134 to schedule Field Service



### **On-line Resources**

Delivering information whenever you need it, our website is a valuable source of additional information and provides access to a wide range of documentation at anytime

- Technical documentation, datasheets
- Product hardware and software manuals
- Legacy product manual archive
- Application notes and case studies
- Communication option files
- Software downloads and updates
- E-mail list for the latest news from SSD Drives

For more information visit us on-line at:

www.ssddrives.com/usa www.parker.com/ssd



2 rue René Laennec 51500 Taissy France Fax: 03 26 85 19 08, Tel : 03 26 82 49 29

E-mail:hvssystem@hvssystem.com Site web : www.hvssystem.com





### **Technical Phone Support**

You can count on excellent telephone support from our factory located team of product experts. We do not use an off-site call center, so you can be assured that any technical issues will be dealt with promptly and efficiently by experienced Parker SSD product support engineers.

- Installation and set-up assistance
- Troubleshooting
- Spare and replacement part recommendations
- System optimization
- After-hours support

#### Call (704) 602-6062 for Technical Support



# **Parker SSD Drive Systems Capabilities**

### Engineered Solutions Systems Build Capabilities

For customers preferring the convenience of more support in the design and implementation of their control systems, Parker SSD Drives and our network of integrators offer a complete in-house design and build service, enabling you to focus on your core competencies.

Based on the fundamental principles of application expertise, quality, reliability and safety, Parker's systems team are able to undertake all aspects of an electrical control system project, from pre-design specification to on-site installation and cabling services.

By allowing Parker or one of our qualified integrators to undertake the design, build, programming and commissioning of your motor control system, you can be assured that every aspect of the design, from environmental considerations through component selection to mounting of products has been carefully considered and allowed for.

Fully documenting a complete control system can be a daunting task for many equipment manufacturers, again Parker are on hand to help by providing complete electrical schematic and single line drawings as well as installation, maintenance and operating instructions.

As an accredited systems builder, Parker SSD Drives are also able to undertake the certification process required to enable systems to be put into service in any number of industrial markets.



# Total Project Support

From concept to installation and beyond, Parker SSD Drives and our integrator network have a full range of complimentary capabilities to provide as much or as little support to your own team's expertise as you need. With a team of highly qualified and experienced design, build and service engineers, we take the risk out of any capital project by ensuring that all stages of the project are managed and executed precisely to your requirements.

Holding certification to the latest quality standards (ISO 9001 - 2008) means that as a customer, you can be assured of reliable, repeatable quality of design, build and documentation.

# Integrators

Parker SSD Drives is pleased to be backed by an extensive array of systems integrators with a plethora of controls experience. Each of our integrators has their own knowledge base in specific fields which allows us to provide support to a broad spectrum of markets. Our integrators offer a means for you to work with local engineering, service and support companies who pride themselves on catering to your facilities needs by improving system processes, eliminating downtime or simply helping you bring new products to market.







**Together, we can** take control of your applications. As well as your costs, design, quality, delivery, installation, after-sales support ...



Whether you're looking for a single drive in an enclosure for basic speed control, or a multi-bay automated drive system for complex control of a dockyard crane, high-speed printing machine or steel rolling mill, Parker Hannifin's SSD Drives Division has the expertise to deliver. Partnering with Parker SSD provides you with access to a host of additional services, all supplied to the same exacting standards as our AC,DC, systems and servo drive products. So relax and let Parker SSD take control of your panel-build, installation, commissioning and aftersales needs.



2 rue René Laennec 51500 Taissy France Fax: 03 26 85 19 08, Tel : 03 26 82 49 29 E-mail:hvssystem@hvssystem.com Site web : www.hvssystem.com

aerospace

filtration

hydraulics

pneumatics

process control

sealing & shielding

climate control

electromechanical

fluid & gas handling

# Variable Speed AC Drives

### Range Overview Fractional to 2000 HP

### Global AC Drive Solutions to Improve Productivity and Save Energy

Parker assists its customers in improving productivity and reducing energy consumption with a comprehensive, range of AC drives and drive systems. Parker AC drive products are sold, supported and serviced worldwide, with solutions from simple speed control to complex coordinated process control. Parker AC drive products are easy to configure and commission, with simple but flexible function blockbased configuration tools and connectivity with all major industrial fieldbus networks.

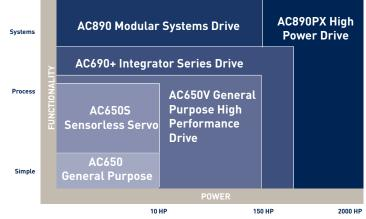
#### Energy Savings Using Variable Speed Drive Technology

The application of variable speed drives to traditional fixed speed applications, such as in pumps, fans and compressors, can yield up to 30% energy savings. In fact, many power utilities and government agencies provide financial incentives to invest in VSD technology. Parker's AC650 and AC650V General Purpose AC drives make these savings possible.

#### Improving Process Productivity and Reliability

Parker AC drive products also have the functionality, designed and refined from decades of experience, to provide the precise, coordinated speed control, often among multiple motor axes, to ensure process line success.


#### AC Drives Product Range Overview



With high speed communication, easy to use configuration tools and HMI control solutions, Parker AC drives can handle the most complex process control applications.

#### **Clean Power for Additional Energy Savings**

Parker's AC drive products are frequently to be found at the heart of clean power solutions through Active Front End and line regeneration technology, producing additional energy savings through power factor control.



#### General Purpose AC Drives: AC650 Series

The AC650 is a simple, compact, cost effective solution to basic Volts/Hertz open-loop motor speed control applications to 10 HP, such as:

- Conveyors
- Pumps and fans
- Machine spindles

#### High Performance AC Drives: AC650V Series

The AC650V expands upon the AC650 and benefits from the addition of sensorless flux vector control. This makes it ideally suited for applications up to 150 HP where improved speed regulation of variable loads and higher starting torques for high inertia systems is required.

- Centrifugal pumps
- Industrial blowers and fans
- Mixers




# Variable Speed AC Drives

Range Overview Fractional to 2000 HP

#### Compact Drive for Sensorless Servo Control: AC650S Series

The AC650S series is designed to save energy in general purpose applications by replacing induction motors by more efficient permanent-magnet motors. Easy to commission and maintain, it controls the motor without a speed sensor. The AC650S is an effective solution where:

- Energy savings are required: pumps, fans, hydraulic systems, compressors
- Compactness is required: machine tools, packaging machinery, conveyors, winders/unwinders



#### High Performance Drives for Integrators: AC690+ Series

The AC690+ Integrator series provides high performance motor control for more complex or demanding applications up to 1500 HP. Available with multiple communications and control options for flexibility. Typical applications include:

- Multi-motor drive systems for process lines
- Distributed systems with communications
- High performance test equipment including 4-quadrant regenerative operation

#### Modular AC Systems Drives: AC890 Series

The AC890 Series is a range of modular AC drives, designed to minimize space and maximize performance in multiple axes applications. This AC890 Series can provide torque, speed and position control and can be configured to control permanent magnet servo motors in addition to induction motors. Available as stand-alone or common bus DC modules. Typical applications include:

- Printing machinery
- Converting machinery: coating, cutting, laminating
- High performance multi-axis machinery including 4-quadrant regenerative operation

#### High Power AC/Servo Drives: AC890PX

The AC890PX is a high power modular systems drive designed for industrial and power conversion applications. Available as a standalone drive or as part of a high power drive system, the AC890PX features removable phase and control modules, which allow for simple servicing and flexible system design. Power output to 1800 HP. Typical applications include:

- Extruders
- Pumps and Fans
- Mixers, centrifuges
- Engine dynamometers
- Power conversion inverters







0

### AC890 Systems Drive 1 HP - 1500HP

### Description

The AC890 is a compact, modular systems-capable drive engineered to control speed and position of open-loop and closed-loop, single- or multi-motor AC induction or servo motor applications.

### Features

The AC890 can be configured for 5 different modes of operation

#### **Open-loop (volts/frequency) control**

This mode is ideal for basic, single or multi-motor speed control.

#### Sensorless vector control

With its ultra high performance sensorless vector algorithm, the AC890 delivers a combination of both high torque and close speed regulation without the need for any speed measuring transducer.

#### **Closed-loop vector control**

Full closed-loop flux vector performance can be achieved with the AC890 by simply adding an encoder feedback 'technology box'. This provides 100% continuous full load standstill torque, plus a highly dynamic speed loop more than sufficient for the most demanding applications.

#### PMAC servo control

Allows the use of a PMAC motor like the TMW series, with feedback device.

#### Active front-end module for line regeneration

With this configuration, used in applications that require four quadrant or continuous braking operation, the regenerated energy is fed back into the grid with sinusoidal currents and unity power factor; a very low current harmonic content is achieved (THD less than 3%).

#### Compatible with a wide range of feedback options

The AC890 is compatible with any AC motor and virtually any speed/position feedback options. With this flexibility you may not even need to replace your existing AC motor to achieve high performance, saving you time and money.

- Incremental encoder
- EnDat 2.1 (SinCos) encoder
- Resolver



2 rue René Laennec 51500 Taissy France Fax: 03 26 85 19 08, Tel : 03 26 82 49 29 E-mail:hvssystem@hvssystem.com Site web : www.hvssystem.com











PMAC Brushless Motors



Torque Motors

#### **International Standards**

multiple motor designs

Complies with :

- EN61800-3 (EMC) Directive
- CE Marked to EN50178 (Low Voltage) Directive
- UL Listed to US safety standard UL508C
- cUL Listed certified for Canada



### AC890 Systems Drive

### Features

#### Range of feedback options

- Incremental encoder
- EnDat<sup>®</sup> 2.1 (SinCos) encoder
- Resolver



#### Versatile communications

- Ethernet/IP
- Modbus/TCP
- CANopen
- Profibus-DP
- Profinet/IO
- EtherCAT
- RS485
- DeviceNet
- ControlNet
- FireWire IEEE 1394
- USB port



- Torque loop: 62.5µs
- Speed loop: 62.5µs
- Position loop: 62.5µs

# Serves the most demanding applications

Taking advantage of leading edge control algorithms running on a fast 150 Mhz microprocessor, the AC890 drive can achieve very high bandwidth control loops. This allows you to use the drive for the most demanding industrial applications e.g. printing, registration, cut-tolength, position synchronization, rotary shear, converting and slitting.

# Benefits

#### Integrated safety functionality

The integrated Safe Torque Off (STO) functionality offers protection against unexpected motor start-up, in accordance to EN13849-1 PLe, SIL 3 as standard.

#### Minimal delay between fieldbus setpoints and the control loops

Designed to integrate in existing automation systems, the AC890 features high performance ports linked directly to the fast control loops of the drive. Minimum delay exists between your digital setpoint sent through a fieldbus and the control loops.

#### Replacement of analog solutions

Your existing analog setpoint-based solutions can be replaced by a digital fieldbus-based solution with minimum bandwidth loss.

#### Flexible feedback options

The AC890 offers system designers complete flexibility in their choice of feedback technology to best suit the needs of their application.

#### Open standards for protection of investment

The AC890 has been specifically designed to integrate seamlessly into your automation network. To connect to your PLC or fieldbus network you can simply choose from the wide range of communication technology boxes.

#### Two performance levels to suit all applications :

#### Advanced Performance

Motion control with position control, Motion control function blocks: incremental move, absolute move, move home Section Control : line drive master ramp, winder blocks (speed and current winder), PID process, sequencer, more...

#### **High Performance**

All "Advanced Performance" features PLUS: Library of pre-engineered application specific LINK VM function blocks such as: Shaftless printing, cut-to-length, advanced winding, advanced traversing and others.



AC890 Systems Drive

### Space saving compact footprint thanks to modular design concept

#### Stand Alone version (SD)



#### **The Complete Drive**

The AC890SD series Stand Alone version provides a complete AC input to AC motor output drive, with keypad and display included. Perfect solution for single motor applications where line regeneration is not required.

# Characteristics of the AC890SD include:

- Power output up to 1500 HP
- 208-500 VAC input supply
- Compatibility with all feedback and networking options
- Built-in dynamic brake switch with provision to add external braking resistor
- 24VDC control board supply for programming without power
- Torque and speed signal outputs
- USB programming port
- Operator keypad/display for programming, status, and diagnostics

#### Common Bus System (CS+CD)



#### **Common Bus System**

The AC890 is also available in a common bus platform, where multiple motor output drives (CD) are easily connected to a common DC bus supply (CS).

# Characteristics of the common bus drive (AC890CD) :

- Power output to 150 HP in 5 frame sizes
- Power Supply : 320 to 705 VDC
- Compatibility with all feedback and networking options
- 24VDC control board supply for programming without power
- Torque and speed analog outputs
- USB programming port

# Characteristics of the common bus supply module (AC890CS):

- Power output 25 to 135 HP
- Power Supply : 208-500 VAC
- Built-in dynamic braking unit (external braking resistor required)
- Operator display
- Up to 162A output per module

# Reduced dimensions, compact footprint

The AC890 has been designed to be compact and require the minimum possible cabinet space. Boasting the latest innovations in semiconductor cooling, the AC890 is a class leader in terms of its size.



The control terminals are plug-in style, simplifying connection to the drive during installation and allowing a fast swap-out for maintenance purposes.

The Common DC bus also helps to keep the overall size of the system to a minimum. Simply open the bus terminal cover, connect the bus bars and close. Removable terminal block connections for easier installation and maintenance



# Fast connection of the common DC busbars





2 rue René Laennec 51500 Taissy France Fax: 03 26 85 19 08, Tel : 03 26 82 49 29

AC890 Systems Drive



### **Technical Specification**

| Power Supply               | 890CS : 208 - 500 VAC +/- 10 %<br>890CD : 320/560 - 705 VDC<br>890SD : 380 - 500 VAC +/- 10 %<br>Frames E/F/G/H/J/K : 380 - 460 VAC +/- 10 %                                       |  |  |  |  |  |
|----------------------------|--|--|--|--|--|--|
| Operating Tem-<br>perature | 0°-45°C (32°-113° F) - Frame B-F   |  |  |  |  |  |
| perature                   | 0°-40°C (32°-104° F) - Frame G and above<br>(derate by 2% per degree C up to 50°C<br>maximum)  |  |  |  |  |  |
| Altitude                   | Up to 1000m ASL (derate 1% per 100m to 2000m max)  |  |  |  |  |  |
| Protection                 | IP20 (Frames G/H/J: IP00)  |  |  |  |  |  |
| Humidity                   | Maximum 85% Non-Condensing   |  |  |  |  |  |
| Analog Inputs              | 4; 12 bit, Configurable 2 x 0-10V, +/-10V,<br>0-20mA, 4-20mA and 2 x 0-10V, +/-10V (High<br>resolution 15 bit plus sign analog input available<br>with addition of 8903/Al option) |  |  |  |  |  |
| Analog Outputs             | 2; 12 bit, Configurable 0-10V, +/- 10V   |  |  |  |  |  |
| Digital Inputs             | 7 ; Configurable 24VDC   |  |  |  |  |  |
| Digital Output             | 2; Configurable 24VDC  |  |  |  |  |  |
| Digital Relay<br>Output    | 1; Configurable  |  |  |  |  |  |
| Communications<br>Options  | EtherNet/IP, Modbus/TCP, CANopen,<br>PROFIBUS, PROFINET, DeviceNet, ControlNet,<br>FireWire, EtherCAT, Peer to peer, RS485/Modbus  |  |  |  |  |  |
| Axis<br>Synchronisation    | Internally via Firewire IEEE1394   |  |  |  |  |  |
| Overload                   | Constant Torque Ratings: 150% for 60 sec<br>Variable Torque Ratings: 110% for 60 sec<br>Servo Mode: 200% for 4 sec   |  |  |  |  |  |
| Output Frequency           | 0-1000 Hz - Volts/Hertz Mode<br>0-350 Hz - Closed Loop Vector Mode<br>0-120 Hz - Sensorless Vector Mode  |  |  |  |  |  |
| Switching<br>Frequency     | Size B-D - 3 kHz (4 kHz or 8 kHz in servo mode)<br>Size E - 3 kHz or 6 kHz<br>Size F - 3 kHz<br>Size G-H - 2.5 kHz<br>Size J - 2 kHz<br>Some exceptions may apply - see manual     |  |  |  |  |  |
| Atmosphere                 | Non flammable, non corrosive and dust free   |  |  |  |  |  |
|                            |  |  |  |  |  |  |

### Safe Torque Off - STO

The AC890 features Safe Torque Off functionality **as standard**, offering users protection against unexpected motor start-up in accordance with EN18849-1 PL-e or SIL3. STO connections are made to X11 terminals per installation manual.

To ensure a high degree of safety, two independent STO control channels are implemented in hardware. The circuit is designed such that a fault in one control channel will not affect the other channel's ability to prevent the drive from starting, i.e. the STO function of the is tolerant to any single fault. It may not be tolerant to an accumulation of faults. This is in keeping with its declared safety ratings.

STO always overrides any attempt to start the drive. If one or both STO control inputs is requesting the STO function, the drive will not start, even if for example, the drive's software malfunctions and tries to cause the motor to turn. The STO function is implemented in hardware; it overrides all software activities. The only software involvement is to report STO status to the user via an MMI, serial communications link or user terminal on the AC890 control board as defined by the drive configuration.

Note: STO is an electronic inhibit intended for use during normal operation of the machine. It is not intended for use during machine maintenance, repair, replacement or other similar activities. For these activities recognized electrical power isolation devices and lock-out procedures must be used.

### Conformal Coating

For environments that have dusty, humid or corrosive atmospheres, the AC890 can optionally be supplied with conformally coated circuit boards that improve the drives resistance to corrosion, thereby increasing reliability and service life. Environments that would typically benefit from conformal coating could include:

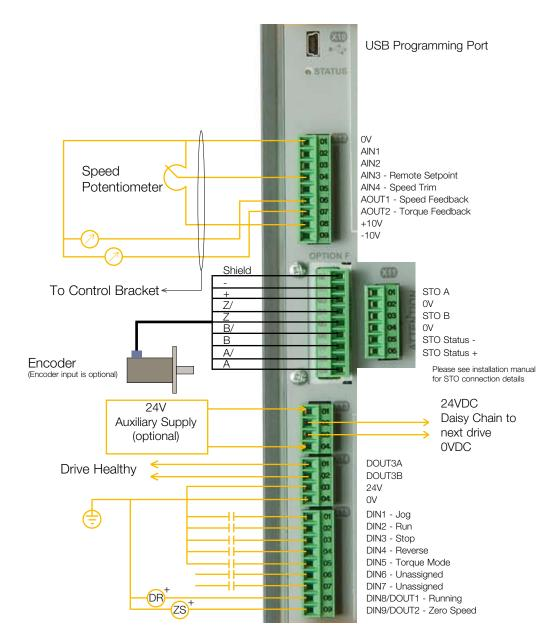
- Water and wastewater treatment plants
- Paper and pulp processing mills
- Steel mills
- Marine and offshore
- Outdoor cranes
- Wind, solar, and wave power generation (Grid tie configuration)
- Food and chemical processing plants



AC890 Systems Drive



### **Connection Diagram**



This diagram shows examples of some basic user connections to the Control Module. It is not intended to be a substitute for the installation manual which is provided with each drive and available for download on the website.





AC890 Systems Drive Active Front End

# 4 Quadrant active front-end power supply with regeneration to the grid

By specifying an AFE supply, AC890 common bus systems can be configured to feed energy back into the grid supply with sinusoidal currents and unity power factor; with very low levels of harmonic current distortion. Use the AFE with AC890CD modules for a complete system.

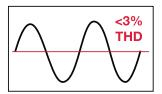
#### Required Parts (Provided with AFE package)

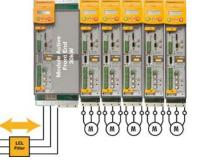
Pre-charge circuit LCL Filter

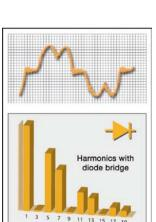
FULLY BIDIRECTIONAL POWER FLOW 150% OVERLOAD FOR 60 SEC SINUSOIDAL INPUT CURRENT HARMONIC LEVELS MEET REQUIREMENTS OF IEEE 519

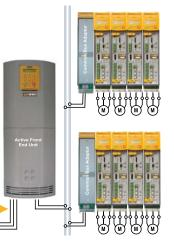
#### Note :

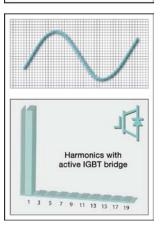
It is possible to use a larger separate active front-end module for higher power AC890 systems. In this case, several AC890's can be connected to the AFE using the AC890CA common bus adapter.











| AFE Part Number         | Sub-panel Part Number | Power (HP) | Current (A) | Notes   |
|-------------------------|-----------------------|------------|-------------|---|
| 890CD/5/0016B/N/00/A/US | AFE-13-890            | 13         | 12          |   |
| 890CD/5/0030C/N/00/A/US | AFE-26-890            | 26         | 25          | Sub-panel includes line synch module, pre-<br>charge circuit, and LCL filter. |
| 890CD/5/0059D/N/00/A/US | AFE-45-890            | 45         | 45          |   |
| AFE-85-890              |                       | 85         | 80          | AFE includes AC890 drive configured as AFE,                                   |
| AFE-125-890             |                       | 125        | 120         | line synch module, pre-charge circuit, and LCL                                |
| AFE-167-890             |                       | 167        | 160         | filter, provided on open panel  |
| AFE-200-890             | N/A                   | 200        | 194         |   |
| AFE-300-890             | IN/A                  | 300        | 284         | AFE includes AC890 drive configured as AFE,                                   |
| AFE-350-890             |                       | 350        | 325         | line synch module, pre-charge circuit, and LCL                                |
| AFE-400-890             |                       | 400        | 378         | filter, provided in enclosure.  |
| AFE-500-890             |                       | 500        | 468         |   |





# **DC Power Supply Module**

AC890CS Module 10 HP - 135 HP (40A - 200A)

### Description

Used in common bus systems, the AC890CS (Common Supply) module is able to provide DC bus voltage to one or more AC890CD units. Inter-connecting busbar is available from Parker. This modularity provides significant space saving in the enclosure. For 12 pulse or 18 pulse input, multiple CS modules may be used. (See page 55 for details on alternate input power configurations.)

DC Power Supply Use with AC890CD for a common bus system 208-500VAC Input Built-in dynamic braking unit DC bus power output terminals Operator display for diagnostics

CS Module Includes: "Drive Healthy" contact 24VDC auxiliary supply (optional) HMI Interface Power supply selector Configurable analog outputs

#### CS CD CD 24V 24V 24Vdc Cascaded 24Vdc auxiliary Auxilian 0V Supply supply 0V 24V **Digital Input** Enab A Mode Out AN Out 0V HMI Interfac Supply Selection Pre-Trip Warning 890 Drive

# Electrical Characteristics - AC890CS Drives

| Part Number               | Frame | Input voltage<br>(VAC) | Power<br>(HP) | Power (kW) | AC input<br>current (A) | DC output<br>current (A) |
|---------------------------|-------|------------------------|---------------|------------|-------------------------|--------------------------|
| 890CS/5/0032B/B/00/N/EN   |       | 230                    | 10            | 7.5        | 32                      | 40                       |
| 690C3/3/0032B/B/00/11/EIN | В     | 400/460                | 25            | 15         |                         |                          |
| 890CS/5/0054B/B/00/N/EN   |       | 230                    | 20            | 15         | 54                      | 65                       |
| 890CS/3/0034B/B/00/IN/EIN |       | 400/460                | 45            | 30         |                         |                          |
| 890CS/5/0108D/B/00/N/EN   |       | 230                    | 40            | 30         | 108                     | 135                      |
| 890C3/3/0108D/B/00/14/EN  | D     | 400/460                | 90            | 60         |                         |                          |
| 890CS/5/0162D/B/00/N/EN   |       | 230                    | 60            | 45         | 162                     | 200                      |
| 69003/3/0102D/B/00/N/EN   |       | 400/460                | 135           | 90         |                         |                          |

kW power ratings correspond to 400 VAC input

Note: For increased power, additional units can be connected in parallel.

For further details, contact our technical support department



2 rue René Laennec 51500 Taissy France Fax: 03 26 85 19 08, Tel : 03 26 82 49 29





AC890CD Series Systems Drive 1 HP - 150 HP (1.5A - 180A)



### Description

Used in common bus systems, the AC890CD (Common Drive) module accepts DC input from an AC890CS unit. Multiple CD units may be connected to a single CS. Interconnecting busbar is available from Parker. This modularity provides significant space saving in the enclosure. Typical applications include printing, converting, or other continuous web processes.

#### **DC Input**

Power Supply 320, 650, 705VDC Use with AC890CS for a common bus system Operator display supplied as standard Common options as AC890SD (See page 66)

### Electrical Characteristics - AC890CD Drive

|                         | CS Constant Torque |         | que      | Vai        | riable Toro     | lue      | Servo      |                 |            |                  |                    |
|-------------------------|--------------------|---------|----------|------------|-----------------|----------|------------|-----------------|------------|------------------|--------------------|
| Part Number             | Frame              | Module  | Power    |            | tput<br>ent (A) | Power    |            | tput<br>ent (A) |            | itput<br>ent (A) | Features           |
|                         |                    | Voltage | (HP/kW)  | 208 or 380 | 230 or 460      | (HP/kW)  | 208 or 380 | 230 or 460      | 208 or 380 | · · · ·          |                    |
| 890CD/2/0003B/N/00/A/US |                    | 208/230 | 0.75/.55 | 3          | 3               | 0.75/.55 | 3          | 3               | 2.2        | 2.2              | Internal Fusing    |
| 890CD/2/0005B/N/00/A/US |                    | 208/230 | 1.5/1.1  | 5.5        | 5.5             | 1.5/1.1  | 5.5        | 5.5             | 4          | 4                | Internal Fusing    |
| 890CD/2/0007B/N/00/A/US | В                  | 208/230 | 2/1.5    | 7          | 7               | 2/1.5    | 7          | 7               | 6          | 6                | Internal Fusing    |
| 890CD/2/0011B/N/00/A/US |                    | 208/230 | 3/2.2    | 11         | 11              | 3/2.2    | 11         | 11              | 8          | 8                | Internal Fusing    |
| 890CD/2/0016B/N/00/A/US |                    | 208/230 | 5/4      | 16.5       | 16.5            | 5/4      | 16.5       | 16.5            | 12         | 12               | Internal Fusing    |
| 890CD/2/0024C/N/00/A/US | С                  | 208/230 | 7.5/5.5  | 24         | 24              | 7.5/5.5  | 24         | 24              | 24         | 24               | Internal Fusing    |
| 890CD/2/0030C/N/00/A/US | U                  | 208/230 | 10/7.5   | 30         | 30              | 10/7.5   | 30         | 30              | 30         | 30               | Internal Fusing    |
| 890CD/5/0002B/N/00/A/US |                    | 380/500 | 1/.55    | 2          | 2               | 1/0.55   | 2          | 2               | 1.5        | 1.5              | Internal Fusing    |
| 890CD/5/0003B/N/00/A/US |                    | 380/500 | 1.5/1.1  | 3.5        | 3.5             | 1.5/1.1  | 3.5        | 3.5             | 2.5        | 2.5              | Internal Fusing    |
| 890CD/5/0004B/N/00/A/US |                    | 380/500 | 2/1.5    | 4.5        | 4.5             | 2/1.5    | 4.5        | 4.5             | 3.5        | 3.5              | Internal Fusing    |
| 890CD/5/0006B/N/00/A/US | В                  | 380/500 | 3/2.2    | 5          | 6               | 3/2.2    | 5          | 5               | 4          | 4                | Internal Fusing    |
| 890CD/5/0010B/N/00/A/US |                    | 380/500 | 5/4      | 8          | 10              | 5/4      | 8          | 8               | 6          | 6                | Internal Fusing    |
| 890CD/5/0012B/N/00/A/US |                    | 380/500 | 7.5/5.5  | 12         | 12              | 7.5/5.5  | 12         | 12              | 9          | 9                | Internal Fusing    |
| 890CD/5/0016B/N/00/A/US |                    | 380/500 | 10/7.5   | 14         | 16              | 10/7.5   | 14         | 16              | 10         | 12               | Internal Fusing    |
| 890CD/5/0024C/N/00/A/US | 0                  | 380/500 | 15/11    | 24         | 24              | 15/11    | 24         | 24              | 20         | 20               | Internal Fusing    |
| 890CD/5/0030C/N/00/A/US | С                  | 380/500 | 20/15    | 27         | 30              | 20/15    | 27         | 30              | 22         | 25               | Internal Fusing    |
| 890CD/5/0039D/N/00/A/US |                    | 380/500 | 25/18.5  | 35         | 39              | 25/18.5  | 35         | 39              | 29         | 35               | Internal Fusing    |
| 890CD/5/0045D/N/00/A/US | D                  | 380/500 | 30/22    | 40         | 45              | 30/22    | 40         | 45              | 34         | 38               | Internal Fusing    |
| 890CD/5/0059D/N/00/A/US |                    | 380/500 | 40/30    | 52         | 59              | 40/30    | 52         | 59              | 45         | 50               | Internal Fusing    |
| 890CD/4/0073E/N/00/A/US | _                  | 380/500 | 50/37    | 73         | 73              | 60/45    | 87         | 87              | 73         | 73               | Requires DC Fusing |
| 890CD/4/0087E/N/00/A/US | E                  | 380/500 | 60/45    | 87         | 87              | 75/55    | 105        | 105             | 87         | 87               | Requires DC Fusing |
| 890CD/4/0105F/N/1F/A/US |                    | 500/380 | 75/55    | 100        | 105             | 100/75   | 125        | 145             | 74         | 78               | Requires DC Fusing |
| 890CD/4/0145F/N/1F/A/US | F                  | 500/380 | 100/75   | 130        | 145             | 125/90   | 156        | 165             | 99         | 110              | Requires DC Fusing |
| 890CD/4/0156F/N/1F/A/US | F                  | 500/380 | 125/90   | 156        | 180             | 150/110  | 180        | 205             | 117        | 135              | Requires DC Fusing |
| 890CD/4/0180F/N/1F/A/US |                    | 500/380 | 150/90   | 180        | 180             | N/A      | N          | /A              | 135        | 135              | Requires DC Fusing |

Note : The AC890 can be provided as Advanced Performance (Per table above) or High Performance by changing "A" in part number to "H".

Note : For higher powers, refer to AC890SD series supplied from a DC bus.

Servo current ratings assume 4kHz switching frequency. Servo overload ratings: Frame B-D - 200% for 4 sec., Frame E-F - 150% for 60 sec.



20

**AC890SD Series Systems Drive** 

0.75 HP - 1500 HP

### Description

The AC890SD (Standalone) drives are independent modules with integrated three-phase AC supply inputs. With its wide range of sizes available, the AC890SD is suitable for every type of application from a small machine to a large industrial high power process line. For variable torque loads like fans, blowers, and most pumps, economical "VT" ratings are offered for Frame E and larger.

AC Input or DC common bus Built-in dynamic braking module Operator display provided as standard Common options as AC890CD (See page 66)

# Electrical Characteristics - AC890SD Drive - 230V

| Part Number             | Frame | Input<br>Voltage<br>(VAC) | Power<br>CT or VT<br>(HP/kW) | CT or VT<br>Output<br>Current (A) | Servo Output<br>Current (A) |  |         |     |   |
|-------------------------|-------|---------------------------|------------------------------|-----------------------------------|-----------------------------|--|---------|-----|---|
| 890SD/2/0003B/B/00/A/US |       |                           | 1/.55                        | 3                                 | 2.2                         |  |         |     |   |
| 890SD/2/0005B/B/00/A/US |       |                           |                              |                                   |                             |  | 1.5/1.1 | 5.5 | 4 |
| 890SD/2/0007B/B/00/A/US | В     |                           | 2/1.5                        | 7                                 | 6                           |  |         |     |   |
| 890SD/2/0011B/B/00/A/US |       | 230                       | 3/2.2                        | 11                                | 8                           |  |         |     |   |
| 890SD/2/0016B/B/00/A/US |       |                           | 5/4                          | 16.5                              | 12                          |  |         |     |   |
| 890SD/2/0024C/B/00/A/US | C     |                           | 7.5/5.5                      | 24                                | 24                          |  |         |     |   |
| 890SD/2/0030C/B/00/A/US | C     |                           | 10/7.5                       | 30                                | 30                          |  |         |     |   |

Note : All SD units above include brake module.

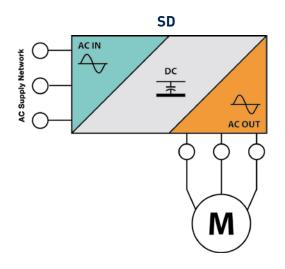
Permitted overload : 150% for 60 sec in vector mode - 200% for 4 sec in servo mode.



2 rue René Laennec 51500 Taissy France Fax: 03 26 85 19 08, Tel : 03 26 82 49 29







### Electrical Characteristics - AC890SD drive (contd.)

|                           |            |               | Const    | ant Torq |                 | Variable Torque |               |                | Servo         |                |     |
|---------------------------|------------|---------------|----------|----------|-----------------|-----------------|---------------|----------------|---------------|----------------|-----|
| Part Number               | Frame      | Input voltage | Power    | Output   |                 | Power           | Output        |                | Output        |                |     |
|                           |            | (VAC)         | (HP/kW)  | 400V     | ent (A)<br>460V | (HP/kW)         | Curre<br>400V | nt (A)<br>460V | Curre<br>400V | nt (A)<br>460V |     |
| 890SD/5/0002B/B/00/A/US   |            |               | 1/.55    | 2        | 2               | 1/.55           | 2             | 2              | 1.5           | 1.5            |     |
| 890SD/5/0003B/B/00/A/US   |            |               | 1.5/1.1  | 3.5      | 3.5             | 1.5/1.1         | 3.5           | 3.5            | 2.5           | 2.5            |     |
| 890SD/5/0004B/B/00/A/US   |            |               | 2/1.5    | 4.5      | 4.5             | 2/1.5           | 4.5           | 4.5            | 3.5           | 3.5            |     |
| 890SD/5/0006B/B/00/A/US   | В          | 380-460       | 3/2.2    | 5        | 5               | 3/2.2           | 5             | 5              | 4             | 4              |     |
| 890SD/5/0010B/B/00/A/US   |            |               | 5/4      | 8        | 8               | 5/4             | 8             | 8              | 6             | 6              |     |
| 890SD/5/0012B/B/00/A/US   |            |               | 7.5/5.5  | 12       | 12              | 7.5/5.5         | 12            | 12             | 9             | 9              |     |
| 890SD/5/0016B/B/00/A/US   |            |               | 10/7.5   | 14       | 16              | 10/7.5          | 14            | 16             | 10            | 12             |     |
| 890SD/5/0024C/B/00/A/US   |            |               | 15/11    | 24       | 24              | 15/11           | 24            | 24             | 20            | 20             |     |
| 890SD/5/0030C/B/00/A/US   | С          | 380-500       | 20/15    | 27       | 30              | 20/15           | 27            | 30             | 22            | 25             |     |
| 890SD/5/0039D/B/00/A/US   |            |               | 25/18.5  | 35       | 39              | 25/18.5         | 35            | 39             | 29            | 35             |     |
| 890SD/5/0045D/B/00/A/US   | D          | 380-500       | 30/22    | 40       | 45              | 30/22           | 40            | 45             | 34            | 38             |     |
| 890SD/5/0059D/B/00/A/US   |            |               | 40/30    | 52       | 59              | 40/30           | 52            | 59             | 45            | 50             |     |
| 890SD/4/0073E/B/00/A/US   | _          | 000 400       | 50/37    | 73       | 73              | 60/45           | 87            | 87             | 73            | 73             |     |
| 890SD/4/0087E/B/00/A/US   | E          | 380-460       | 60/45    | 87       | 87              | 75/55           | 105           | 105            | 87            | 87             |     |
| 890SD/4/0105F/B/1F/A/US   |            |               | 75/55    | 100      | 105             | 100/75          | 125           | 145            | 74            | 78             |     |
| 890SD/4/0145F/B/1F/A/US   | -          | 000 400       | 100/75   | 130      | 145             | 125/90          | 156           | 165            | 99            | 110            |     |
| 890SD/4/0156F/B/1F/A/US   | F          | 380-460       | 125/90   | 156      | 180             | 150/110         | 180           | 205            | 117           | 135            |     |
| 890SD/4/0180F/B/1F/A/US   |            |               | 150/110  | 180      | 180             | 150/90          | 180           | 205            | 135           | 135            |     |
| 890SD/4/0216G/N/1F/A/US   |            |               | 175/110  | 216      | 216             | 200/132         | 250           | 250            | 153           | 153            |     |
| 890SD/4/0216G/B/1F/A/US   |            |               | 175/110  | 216      | 216             | 200/132         | 250           | 250            | 153           | 153            |     |
| 890SD/4/0250G/N/1F/A/US   |            |               | 200/132  | 250      | 250             | 250/150         | 316           | 316            | 171           | 171            |     |
| 890SD/4/0250G/B/1F/A/US   | 0          | 000 400       | 200/132  | 250      | 250             | 250/150         | 316           | 316            | 171           | 171            |     |
| 890SD/4/0316G/N/1F/A/US   | G          | 380-460       | 250/160  | 316      | 316             | 300/180         | 361           | 361            | 224           | 224            |     |
| 890SD/4/0316G/B/1F/A/US   |            |               | 250/160  | 316      | 318             | 300/180         | 361           | 361            | 224           | 224            |     |
| 890SD/4/0361G/N/1F/A/US   |            |               |          | 300/180  | 361             | 361             | 350/220       | 420            | 420           | 253            | 253 |
| 890SD/4/0361G/B/1F/A/US   |            |               | 300/180  | 361      | 361             | 350/220         | 420           | 420            | 253           | 253            |     |
| 890SD/4/0420H/N/1F/A/US   |            |               | 350/220  | 420      | 420             | 400/250         | 480           | 480            | 300           | 300            |     |
| 890SD/4/0420H/B/1F/A/US   |            |               | 350/220  | 420      | 420             | 400/250         | 480           | 480            | 300           | 300            |     |
| 890SD/4/0480H/N/1F/A/US   |            | 000 400       | 400/250  | 480      | 480             | 450/300         | 520           | 520            | 336           | 336            |     |
| 890SD/4/0480H/B/1F/A/US   | Н          | 380-460       | 400/250  | 480      | 480             | 450/300         | 520           | 520            | 336           | 336            |     |
| 890SD/4/0520H/N/1F/A/US   |            |               | 450/280  | 520      | 520             | 500/315         | 590           | 590            | 369           | 369            |     |
| 890SD/4/0520H/B/1F/A/US   |            |               | 450/280  | 520      | 520             | 500/315         | 590           | 590            | 368           | 368            |     |
| 890SD/4/0590J/N/1F/A/US   |            | 000 400       | 500/315  | 590      | 590             | 550/355         | 685           | 685            | 411           | 411            |     |
| 890SD/4/0590J/B/1F/A/US   | J          | 380-460       | 500/315  | 590      | 590             | 550/355         | 685           | 685            | 411           | 411            |     |
| 890SD/4/0685K/ * /1F/A/US | K (2xG) *  |               | 600/355  | 685      | 685             | 700/400         | 798           | 798            | N             | Ά              |     |
| 890SD/4/0798K/ * /1F/A/US | K (2xH) *  |               | 700/400  | 798      | 798             | 800/475         | 912           | 912            | N             | Ά              |     |
| 890SD/4/0988K/ * /1F/A/US | K (2xH) *  |               | 800/500  | 988      | 988             | 900/600         | 1120          | 1120           | N             | Ά              |     |
| 890SD/5/1028K/ * /1F/A/US | K (3xG) ** | 000.400       | 900/550  | 1028     | 1028            | 1000/630        | 1197          | 1197           | N             | Ά              |     |
| 890SD/5/1120K/ * /1F/A/US | K (2xJ) *  | 380-460       | 1000/600 | 1120     | 1120            | 1100/650        | 1235          | 1235           | N/            | Ά              |     |
| 890SD/5/1197K/ * /1F/A/US | K (3xH) ** |               | 1000/630 | 1197     | 1197            | 1200/750        | 1368          | 1368           | N/            | Ά              |     |
| 890SD/5/1482K/ * /1F/A/US | K (3xH) ** |               | 1300/800 | 1482     | 1482            | 1500/900        | 1681          | 1681           | N/            | Ά              |     |
| 890SD/5/1681K/ * /1F/A/US | K (3xJ) ** |               | 1500/900 | 1681     | 1681            | 1600/1000       | 1852          | 1852           | N/            | Ά              |     |
|                           |            |               |          |          |                 |                 |               |                |               |                |     |

Kilowatt ratings correspond to 400 VAC input. Specify VT or CT when ordering K frame units.

\*12-Pulse Input Optional

\*\*18-Pulse Input Optional



Permitted overload : 150% for 60 sec in vector mode Servo current ratings assume 4kHz switching frequency. Servo overload ratings: Frame B-D - 200% for 4 sec., Frame E-F - 150% for 60 sec.

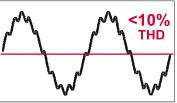
# **Modular AC Systems Drives** AC890 Alternative Input Power Configurations 0.75 HP - 1500 HP

The modular design of the AC890 makes it easy to connect parallel input (CS) modules for multi-phase configurations. By using 12-pulse or 18-pulse configurations, harmful line harmonics can be greatly reduced. Or, for the ultimate in harmonic abatement, an Active Front End (AFE) may be selected. (See page 50 for details on AFE units.)

The typical AC drive has six rectifiers in a three phase bridge configuration, and is commonly referred to as a "6-pulse" configuration. A 12-pulse drive configuration contains two sets of six rectifiers, an 18-pulse configuration, three sets of six rectifiers and so on. If the AC power connected to each set of rectifiers is "phase shifted", then some of the harmonics produced by one set of rectifiers will be opposite in polarity from the harmonics produced by the other set of rectifiers. The two (or three) wave forms effectively cancel each other out. To provide the phase shifted AC power, a special transformer with multiple secondary windings is specified.



12 Pulse Transformer Configuration



Input Current Waveform

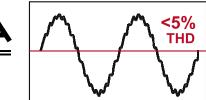




|                        | CS Modules Required | 2   |
|------------------------|---------------------|---|
| 12 pulse               | Harmonics           | Under 10% THD   |
| connection<br>(option) | Input Transformer   | User supplied - Delta<br>primary, Wye and Delta<br>secondaries, 30 degree<br>phase shift. |



18 Pulse Transformer Configuration



Input Current Waveform

| 18 pulse               | CS Modules Required | 3   |
|------------------------|---------------------|---|
|                        | Harmonics           | Under 5% THD  |
| connection<br>(option) | Input Transformer   | User supplied -<br>Delta primary, three<br>secondaries, 20 degree<br>phase shift. |

For installations that require ultra low harmonics, with THD under 3%, consider an Active Front End (AFE) as described on page 50.

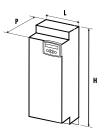


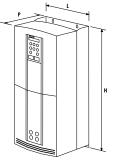
2 rue René Laennec 51500 Taissy France Fax: 03 26 85 19 08, Tel : 03 26 82 49 29



### **Dimensions** AC890 Series Systems Drives

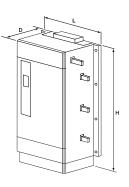


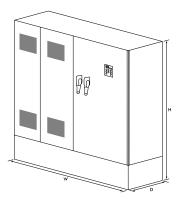




Frames B/C/D

Frames E/F





Frames G/H/J

Frame K

# Dimensions and Weights

| Model  | Н          | W         | D         |          | Weight (lb/kg) |           |     |         |         |
|--|------------|-----------|-----------|----------|----------------|-----------|-----|---------|---------|
| Middel   | (in/mm)    | (in/mm)   | (in/mm)   | AC890CS  | AC890CD        | AC890SD   |     |         |         |
| AC890 Frame B                                    |            | 2.85/72.4 |           | 7.7/3.5  | 11.0/5         | 13.2/6    |     |         |         |
| AC890 Frame C                                    | 17.0/433   | 4.57/116  | 10.16/258 | N/A      | 14.6/6.6       | 16.8/7.6  |     |         |         |
| AC890 Frame D                                    |            | 6.30/160  |           | 19.2/8.7 | 26.7/12.1      | 28.9/13.1 |     |         |         |
| AC890 Frame E                                    | 26.3/668   | 10 10/057 | 12.28/312 |          | 71.7/32.5      | 73.9/33.5 |     |         |         |
| AC890 Frame F                                    | 28.35/720  | 10.12/257 | 13.98/355 |          |                |           |     | 90.4/41 | 92.6/42 |
| AC890 Frame G                                    | 41.0/1042  | 17.95/456 |           | N/A      |                | 238/108   |     |         |         |
| AC890 Frame H                                    | 46.34/1177 | 22.52/572 | 18.31/465 |          |                |           | N/A | 304/138 |         |
| AC890 Frame J                                    | 50.71/1288 | 26.57/675 |           |          |                | 388/176   |     |         |         |
| Frame K - 685A, 798A, 988A, and 1120A<br>ratings | 79/2007    | 128/3251  | 24/610    |          |                |           |     |         |         |
| Frame K - 1028A, 1197A, 1482A, and 1681A ratings | 19/2001    | 176/4470  | 24/010    |          |                |           |     |         |         |
| AFE-13/26/45-890 (sub-panel)                     | 22/559     | 18/457    |           | N/A      | N/A            | N/A       |     |         |         |
| AFE-85/125/167-890                               | 46/1168    | 34/864    |           | N/A      | N/A            | N/A       |     |         |         |
| AFE-200/300/350/400/500-890                      | 79/2007    | 47/1194   | 24/610    | N/A      | N/A            | N/A       |     |         |         |



# **Application Profile**

### **Process Optimization - Shaftless Printing**

### Shaftless printing machine control delivers improved performance and quality thanks to AC890

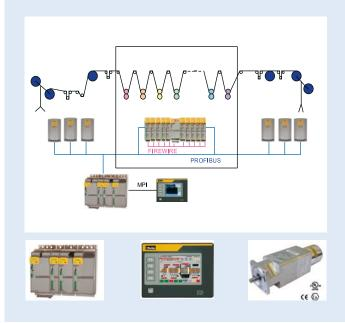


Parker SSD Drives AC890 Modular Systems Drives were selected when a large end-user print company wanted to upgrade their existing printing line. The integrated shaftless printing function blocks made it a simple task to replace the mechanically linked line shafts with individual AC890 drives capable of precise synchronization and print registration adjustment to each section

The inclusion of high performance brushless motors increased acceleration and deceleration rates allowing greater production throughput and the electronic control of the process simplified and reduced changeover times considerably.

TS8000 HMI's completed the transformation with an integrated web-server and Ethernet connectivity, delivering real-time control and data capture and providing seamless integration to other manufacturing systems.

Parker SSD Drives Solution





### Benefits

- Removal of mechanical line shafts reducing maintenance and complexity
- Improve acceleration and deceleration speeds
- Improved changeover speeds
- Reduced waste on changeover
- Integrated diagnostics and data handling
- Web server delivering real-time production and maintenance information
- Registration mark detection and synchronization INSIDE the drive

### AC890 Modular Systems Drive

- Compact footprint thanks to Common DC Bus configuration
- Common DC Bus allows regenerated power to be shared between machine sections
- AC890 capable of driving a wide range of AC motors with a variety of feedback devices

### **Total Solutions**

- ATEX motors for explosive atmospheres
- Web enabled TS8000 HMI's between 3" and 15" to suit all visualization requirements



2 rue René Laennec 51500 Taissy France Fax: 03 26 85 19 08, Tel : 03 26 82 49 29



# **Application Profile**

**Process Optimization - Multi-Section Winder** 

### Parker SSD Drives improves process quality while saving energy in a multi-section winder

# Summary

Parker SSD Drives AC890 Series Modular Systems Drives were the first choice of an industry-leading steel manufacturer when process quality improvements and energy savings were required in a complex, multi-section winding machine .

The AC890 Series solution utilized application -specific function blocks, which provide reat-time data logging and trending and provide the user with the ability to optimize the process.

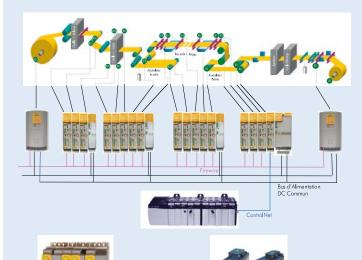
By utilizing a Common DC Bus power supply configuration, the system was able to efficiently manage energy across all motor-drive sets, as well as reduce overall cabinet space.



### Benefits

- Energy saving operation using Common DC Bus configuration
- Real-time trending and historical data logging for process application enhancement
- Reduced overall cabinet space
- High-speed drive communications offering optimum machine speeds

### Parker SSD Drives Solution



### AC890 Series Modular Systems Drive

- Integrated winding application function blocks
- Compact footprint with Common DC Bus
- Industry compatible communications

### Asynchronous Motors

- Compact with high dynamic performance
- Available with or without cooling fan

### **Technical Support**

- Site survey and project management
- Commissioning and start-up assistance



# **High Power Modular AC Drives**

### AC890PX Series

### 150 - 600 HP/110 - 400kW

### Description

The AC890PX is a high power standalone modular enclosed drive designed for industrial applications. It is especially suited to retrofit applications where a complete standard enclosed drive system is required. It is particularly suited to the following applications:

- Energy-saving pump and fan applications
- Extruders
- Hoists and Cranes
- Mixers and Centrifuges
- Engine Dynamometers

### Features

#### Suitable for use with all types of AC motor •••••••••

The AC890PX can control all types of AC motor:

- Induction motors
- PMAC servo motors
- Torque Motors

#### Operation with or without feedback

The drive can be configured for the following operating modes:

- Volts/Hertz speed control
- Sensorless Vector speed control
- Full Flux Vector speed control
- PMAC Servo motor speed/position control

#### Compatible with a wide range of feedback options

Thanks to a range of optional feedback cards, the AC890PX works with all types of popular feedback systems:


- Incremental encoder
- Resolver
- SinCos (Endat 2.1) encoder
- Absolute encoder EnDat

#### Conforming to international standards

Suitable for supply voltages of 380Vac to 690Vac, the AC890PX can be connected to different supply networks around the world without any additional equipment. Meeting the requirements of key international standards, the AC890PX is supported around the world through the Parker SSD Drives support network.









PMAC Brushless Motors



**Torque Motors** 



### Models Available:

400 VAC 460 VAC 575 VAC 690 VAC

# **High Power Modular AC Drive**

### AC890PX Series

150 - 600 HP/110 - 400kW

### Features

#### **Ultra-Compact Drive**

The extremely compact footprint of the AC890PX is unmatched in the high power AC drives market. Within its small frame it integrates all of the standard equipment necessary for your installation: line reactor, disconnect switch, fuses and second enviroment line filter (compliant to EN 61800-3), and more. Configuration and start-up of the drive can be performed using the operator keypad in a matter of minutes or from your laptop using the DSELite configuration software.

- STANDARD 3% Line Reactor
- STANDARD AC Disconnect
- STANDARD Line Fuses
- STANDARD Dynamic Braking

#### Low-maintenance ensures maximum machine uptime and productivity

Thanks to a plug in design, the individual "PowerPak" phase modules of the AC890PX can be replaced in just minutes by any technician, even a non-specialist. These lightweight, ship anywhere modules help to reduce machine downtime and lost productivity in the event of a fault occurring. And each phase module has its own on-board diagnostics to make troubleshooting a snap.





Module - Rear View

PowerPak Phase Module – Front View

#### Total flexibility for easy factory integration

To facilitate maximum integration into the factory or existing buildings the AC890PX is available in a number of different variants :

- Top or bottom cable entry/exit to suit existing wiring arrangements
- 12 or 18 pulse configuration
- Active Front-End with negligable harmonic distortion
- Integrated contactors, fuses, chokes etc.

Note : Certain variants require an additional enclosure bay.



Top Cable entry/exit



Bottom Cable entry/exit






# High Power Modular AC Drive

### AC890PX Series

150 - 600 HP/110 - 400kW Alternative Input Power Configurations

#### Active Front-End (AFE) Version - Energy regeneration with low harmonic distortion

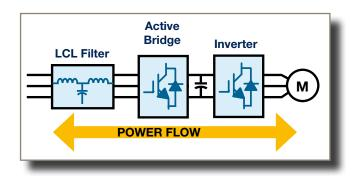


- Fully line regenerative drive
- Continuous duty at full torque motoring or braking
- Negligible power line harmonics meets
  IEEE519
- Unity power factor
- Compact 3 bay (1600 mm) enclosure

Active Front End (AFE)

Site web : www.hvssystem.com

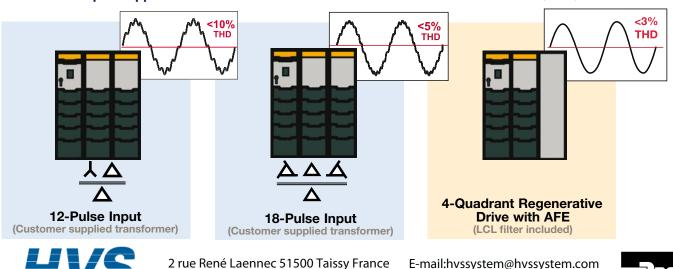
• Grid Tie models also available



The modular design of the AC890PX makes it easy to configure parallel input modules and multi-phase configurations. By using 12-pulse or 18-pulse configurations, harmful line harmonics can be greatly reduced. Or, for the ultimate in harmonic abatement, an Active Front End (AFE) may be selected. The typical AC drive has six rectifiers in a three phase bridge configuration, and is commonly referred to as a "6-pulse" configuration. A 12-pulse drive contains two sets of six rectifiers, an 18-pulse drive, three sets of six rectifiers and so on. If the AC power connected to each set of rectifiers is "phase shifted", then some of the harmonics produced by one set of rectifiers will be opposite in polarity from the harmonics produced by the other set of rectifiers. The two (or three) wave forms effectively cancel each other out. To provide the phase shifted AC power, a transformer with multiple secondary windings is used.

#### **Alternative Input Supplies**

PRÉCONISATEUR DE SOLUTIONS DEPUIS 1988



Fax: 03 26 85 19 08, Tel: 03 26 82 49 29





### High Power Modular AC Drive AC890PX Series

150 - 600 HP/110 - 400kW

### **Technical Specification**

| rechnical Specificatio  | r i  |   |
|---|--|---|
| Nominal Supply Voltage<br>400 VAC 3ph +/-10%<br>460 VAC 3ph +/-10%<br>575 VAC 3ph +/-10%<br>690 VAC 3ph +/-10%  | VT (Standard duty)<br>132-400kW<br>200-600HP<br>200-500HP<br>132-400kW   | CT (Heavy duty)<br>110-315kW<br>150-500HP<br>150-400HP<br>110-315kW |
| Overload Capacity<br>Induction motor - standard duty (Variable Tq)<br>Induction motor - heavy duty (Constant Tq)<br>PMAC motor - heavy duty (Constant Tq) | 110% for 60 sec<br>150% for 60 sec<br>150% for 60 sec  |   |
| Output Frequency  | 0 - 1000 Hz in V/F mode<br>0 - 350 Hz in Closed loop vector mode<br>0 - 120 Hz in Sensorless vector mode               |   |
| Switching Frequency   | 2 kHz (standard) - Adjustable 4 kHz (derating required, const  | ult factory). Suppression of audible frequencies                    |
| Dynamic Braking   | Dynamic braking module integrated as standard (limited servor) optional.   | ice db resistor included). External braking resistor                |
| Operating Temperature   | 0°C to 40°C, derate 1% per degree over 40°C to maximum   | of 50°C   |
| Altitude  | Up to 1000m ASL (derate 1% per 100m to 4600m max)  |   |
| IP Rating   | IP 21/UL (c-UL) Enclosed Type 1 as standard. Higher ratings  | are available - consult factory for quotation                       |
| Dimensions  | 86.7" (2203mm) H x 19.9" (505mm) W x 25.6" (650mm) D (H  | Height includes 8" (203mm) vent hood)                               |
| Enclosure Rating (Radiated emissions)   | EMC Enclosure Standard   | Attenuation to RF in spectrum 30-1000MHz                            |
|   | EN61800-3 Category C3  | NONE  |
|   | EN61800-3 Category C2 Restricted Distribution<br>EN61000-6-3   | 10db  |
|   | EN61800-3 Category C1 Unrestricted Distribution<br>EN61000-6-4   | 20db  |
| Safety rating   | STO - Category 3 to ISO13849-1 PLe, SIL3   |   |
| Humidity  | 85% maximum humidty at 40°C, non-condensing  |   |
| Atmosphere  | Non flammable, non corrosive, dust free  |   |
| Climate   | Class 3k3, as defined by EN50178 (1998)  |   |
| Vibrations  | Test Fc meeting EN60068-2-6. 10Hz<=f<=57Hz sinusoidal 0<br>1g, 10 sweep cycles per axis on each of three mutually perp |   |
| Pollution Index   | Degree II (non-conductive pollution, except for temporary con  | ndensation)   |
| Europe  | Low Voltage Directive 73/23/EEC with amendment 93/68/EE Conforms to EN61800-3 (second environment)                     | EC, Article 13 and Annex III, EN50178 (1998)                        |
| North America / Canada  | Product conforms to UL specifications.   |   |

### Safe Torque Off - STO

The AC890PX features Safe Torque Off functionality as standard, offering users protection against unexpected motor start-up in accordance with EN18849-1 PL-e or SIL3. Two independent STO control channels are implemented in hardware. A fault in one control channel will not affect the other channel's ability to prevent the drive from starting, i.e. the STO function of the is tolerant to any single fault. It may not be tolerant to an accumulation of faults. This is in keeping with its declared safety ratings. If one or both STO control inputs is requesting the STO function, the drive will not start, even if for example, the drive's software malfunctions and tries to cause the motor to turn. The STO function is implemented in hardware; it overrides all software activities. The only software involvement is to report STO status to the user via an MMI, serial communications link or user terminal on the AC890 control board as defined by the drive configuration.

Note: STO is an electronic inhibit intended for use during normal operation of the machine. It is not intended for use during machine maintenance, repair, replacement or other similar activities. For these activities recognized electrical power isolation devices and lock-out procedures must be used.





# High Power Modular AC Drive

### AC890PXP Series Solutions above 600 HP



### Description

The flexible nature of the AC890PX means that higher power ratings of up to 1800HP (1200kW) can be provided as well as the standard catalog ratings. These larger AC890PXP units use the same modular construction as the standard AC890PX, with replaceable phase modules, built into multiple bay cabinets.

Power ratings of over 1000HP (750kW) can be supplied with

Parker's 2-phase advanced cooling system, which uses a non-conductive liquid refrigerant. This enables Parker to offer high power inverters with one of the highest power densities available in the market, and its customers to benefit from smaller form factors and increased floor space.

The high power AC890PXP is also available as a DC input inverter, AC input converter, grid-tie inverter and fully line regenerative four-quadrant drive. With this flexibility and line voltage ratings up to 690 VAC, the AC890PXP covers applications including industrial motor control, solar and wind power, and utility scale energy storage.

Please contact the factory to obtain pricing on an AC890PXP to meet your specifications.







# **High Power Modular AC Drive**

AC890PX High Power Modular AC Drive

150 - 600 HP/110 - 400kW

# 

### **Electrical Characteristics**

|                     |               | Indu                  | ction motor rati | ngs                   |                                    | PMAC mot              | or ratings *          |
|---------------------|---------------|-----------------------|------------------|-----------------------|------------------------------------|-----------------------|-----------------------|
| Part Numbers        | Cons<br>Torc  |                       | Varia<br>Torc    |                       |                                    | Constant<br>Torque    | Variable<br>Torque    |
| Fait Numbers        | Power         | Output<br>Current (A) | Power            | Output<br>Current (A) | Maximum<br>current w/o<br>overload | Output<br>Current (A) | Output<br>Current (A) |
| 400 VAC nominal     |               |                       |                  |                       |                                    |                       |                       |
| 890PX/4/0215/B/00/A | 110 kW        | 215 A                 | 132 kW           | 260 A                 | 265 A                              | 155 A                 | 190 A                 |
| 890PX/4/0260/B/00/A | 132 kW        | 260 A                 | 160 kW           | 340 A                 | 347 A                              | 185 A                 | 245 A                 |
| 890PX/4/0300/B/00/A | 160 kW        | 300 A                 | 200 kW           | 390 A                 | 398 A                              | 210 A                 | 285 A                 |
| 890PX/4/0420/B/00/A | 200 kW        | 420 A                 | 250 kW           | 480 A                 | 487 A                              | 295 A                 | 350 A                 |
| 890PX/4/0480/B/00/A | 250 kW        | 480 A                 | 315 kW           | 600 A                 | 609 A                              | 340 A                 | 435 A                 |
| 890PX/4/0520/B/00/A | 280 kW        | 520 A                 | 355 kW           | 660 A                 | 670 A                              | 365 A                 | 475 A                 |
| 890PX/4/0580/B/00/A | 315 kW        | 580 A                 | 400 kW           | 720 A                 | 731 A                              | 410 A                 | 520 A                 |
| 460 VAC nominal     |               |                       |                  |                       |                                    |                       |                       |
| 890PX/4/0215/B/00/A | 120 kW/150 HP | 200 A                 | 149 kW/200 HP    | 250 A                 | 255 A                              | 140 A                 | 180 A                 |
| 890PX/4/0260/B/00/A | 149 kW/200 HP | 250 A                 | 187 kW/250 HP    | 320 A                 | 326 A                              | 175 A                 | 230 A                 |
| 890PX/4/0300/B/00/A | 187 kW/250 HP | 300 A                 | 224 kW/300 HP    | 380 A                 | 388 A                              | 210 A                 | 275 A                 |
| 890PX/4/0420/B/00/A | 224 kW/300 HP | 380 A                 | 298 kW/400 HP    | 480 A                 | 487 A                              | 270 A                 | 350 A                 |
| 890PX/4/0480/B/00/A | 298 kW/400 HP | 460 A                 | 373 kW/500 HP    | 590 A                 | 599 A                              | 325 A                 | 425 A                 |
| 890PX/4/0580/B/00/A | 373 kW/500 HP | 580 A                 | 448 kW/600 HP    | 700 A                 | 711 A                              | 410 A                 | 505 A                 |
| 575 VAC nominal     |               |                       |                  |                       |                                    |                       |                       |
| 890PX/6/0130/B/00/A | 112 kW/150 HP | 160 A                 | 149 kW/200 HP    | 210 A                 | 214 A                              | 90 A                  | 120 A                 |
| 890PX/6/0160/B/00/A | 149 kW/200 HP | 210 A                 | 187 kW/250 HP    | 250 A                 | 255 A                              | 115 A                 | 145 A                 |
| 890PX/6/0190/B/00/A | 224 kW/300 HP | 215 A                 | 224 kW/300 HP    | 310 A                 | 316 A                              | 140 A                 | 180 A                 |
| 890PX/6/0280/B/00/A | 120 kW/150 HP | 310 A                 | 298 kW/400 HP    | 420 A                 | 426 A                              | 170 A                 | 240 A                 |
| 890PX/6/0340/B/00/A | 298 kW/400 HP | 410 A                 | 373 kW/500 HP    | 480 A                 | 487 A                              | 220 A                 | 275 A                 |
| 690 VAC nominal     |               |                       |                  |                       |                                    |                       |                       |
| 890PX/7/0130/B/00/A | 110 kW        | 130 A                 | 132 kW           | 160 A                 | 163 A                              | 60 A                  | 85 A                  |
| 890PX/7/0160/B/00/A | 132 kW        | 160 A                 | 160 kW           | 190 A                 | 194 A                              | 75 A                  | 105 A                 |
| 890PX/7/0190/B/00/A | 160 kW        | 190 A                 | 200 kW           | 240 A                 | 245 A                              | 85 A                  | 130 A                 |
| 890PX/7/0230/B/00/A | 200 kW        | 230 A                 | 250 kW           | 280 A                 | 286 A                              | 105 A                 | 150 A                 |
| 890PX/7/0280/B/00/A | 250 kW        | 280 A                 | 315 kW           | 340 A                 | 347 A                              | 125 A                 | 185 A                 |
| 890PX/7/0320/B/00/A | 280 kW        | 320 A                 | 355 kW           | 390 A                 | 398 A                              | 145 A                 | 210 A                 |
| 890PX/7/0340/B/00/A | 315 kW        | 340 A                 | 400 kW           | 430 A                 | 436 A                              | 155 A                 | 235 A                 |



2 rue René Laennec 51500 Taissy France Fax: 03 26 85 19 08, Tel : 03 26 82 49 29

E-mail:hvssystem@hvssystem.com

PMAC motor ratings use 4 kHz switching frequency

Site web : www.hvssystem.com

# **Selection and Part Numbers**

AC890PX High Power Modular AC Drive

150 - 600 HP/110 - 400kW



### Part Number Key

|                           |   |   |  |  | Example I         | 890 PX     | / 4 /       | 0580 /   | / B /  | / 00 /               | ′ <mark>A</mark> / | US   |
|---------------------------|---|---|--|--|-------------------|------------|-------------|--|--------|----------------------|--------------------|--|
| Product Family            | AC890PX Standard High Pov<br>AC890PX Conformal Coated   |   | Power Drive  |  |                   | 890<br>891 |             |  |        |                      |                    |  |
| Product Type              | Modular Standalone Drive  |   |  |  |                   | PX         |             |  |        |                      |                    |  |
|                           | Supply Voltage  | kW  | Output Current (A)   | HP   |                   |            |             |  |        |                      |                    |  |
| Power / Curren<br>Ratings | 380-460V AC nominal<br>500-575V AC nominal<br>600-690V AC nominal   | 110<br>132<br>160<br>250<br>280<br>315<br>110<br>132<br>160<br>200<br>250<br>280<br>315 | 215<br>260<br>300<br>420<br>480<br>520<br>580<br>130<br>160<br>190<br>230<br>280<br>320<br>340 | 150<br>200<br>250<br>300<br>400<br>-<br>500<br>150<br>250<br>250<br>-<br>300<br>-<br>400 |                   |            | 4<br>6<br>7 | 0215<br>0260<br>0300<br>0420<br>0520<br>0580<br>0130<br>0160<br>0190<br>0230<br>0280<br>0320<br>0340 |        |                      |                    |  |
| Brake Switch              | No brake switch<br>Braking control including inte   | rnal brake  | e resistor (200kJ/2.4kW  | /) and thern   | nal OL protection | on provide | d           |  | N<br>B |                      |                    |  |
| Build Options             | Top cable entry<br>Bottom cable entry<br>Top entry no line choke<br>Bottom entry no line choke                |   |  |  |                   |            |             |  |        | 00<br>01<br>02<br>03 |                    |  |
| Performance               | Advanced performance<br>High performance  |   |  |  |                   |            |             |  |        |                      | A<br>H             |  |
| Language                  | French<br>German<br>Italian<br>Polish<br>Portuguese<br>Spanish<br>Swedish<br>English (50Hz)<br>English (60Hz) |   |  |  |                   |            |             |  |        |                      |                    | FR<br>GR<br>IT<br>PL<br>PO<br>SP<br>SW<br>UK<br>US |



2 rue René Laennec 51500 Taissy France Fax: 03 26 85 19 08, Tel : 03 26 82 49 29



### Accessories and Options AC890/AC890PX Series

Table of Contents



| Category  | Page |
|---|------|
| Operator Interface  |      |
| While every AC890 and AC890PX series drive is shipped with a keypad/display, there are several options available such as a remote keypad kit and a full featured graphical display. In addition, the TS8000 series HMI is fully compatible with the AC890 and AC890PX series.   | 67   |
| Accessories - Common Bus  |      |
| The AC890 series is a natural for common bus applications. Frames B-D can be mounted side by side, and include convenient accessible clamp terminals for bus connections, as well as bus adapters to connect additional rows of drives. For convenience, we offer quality bus bar stock and related accessories so that eveything is guaranteed to fit. | 67   |
| Options Cards - Communication   |      |
| A wide variety of communications cards allow the AC890 and AC890PX series drives to interface with most current and legacy SCADA networks, using both open architecture and proprietary standards. Other cards allow multiple drives to communicate with each other, peer to peer. Field or factory installed.  | 68   |
| Options Cards - Feedback  |      |
| Since the AC890 family is compatible with such a wide variey of motor types, a number of feedback option cards are offered. Choose from a number of encoder and resolver options to match the feedback device on your motor or process line. Field or factory installed.  | 70   |
| Option Cards - I/O  |      |
| Even though the AC890 family comes standard with extensive I/O, certain applications have special requirements. For these, we offer option cards that will accept "master encoder" inputs, registration mark signals, and high resolution analog references. Field or factory installed.  | 71   |
| Accessories - Mounting and Wiring   |      |
| The unique design of the AC890 frame B-D accommodates ductwork and forced air ventilation, and we offer the hardware required in the form of duct and fan kits. For ease of wiring, several pre-manufactured cables are offered.  | 74   |
| Accessories - Dynamic Braking   |      |
| All AC890 drives include braking logic and transistor, but since not every application requires dynamic braking, the resistor assemblies are optional. Braking kits include overload  | 75   |
| Accessories - Software Tools  |      |
| For drive configuration and programming   | 106  |
| Accessories - Power Quality   |      |
| Pre-selected line/load reactors and EMC filters can be provided for the AC890 family.   | 112  |













### Accessories AC890/AC890PX Series



### **Operator Interface**

| Model         | Description                                |
|---------------|--|
| 6511/TTL/00   | 4 Digit LCD keypad*                        |
| 6901/00/G     | Alphanumeric multilingual keypad**         |
| 6911/01/00/G  | Graphical operator station                 |
| 6052/00       | Remote mounting kit for 6901 with 3m cable |
| TS8000 series | Full featured HMI - purchased separately   |

\*Standard equipment for frames B - D

\*\* Standard equipment for frames E - K and All AC890PX



6511/TTL/00



6901/00/G



6911/01/00/G

### Keypad Blanking Cover

The keypad blanking cover kit may be used when local keypad is not installed. Kit includes light pipes for LED's.

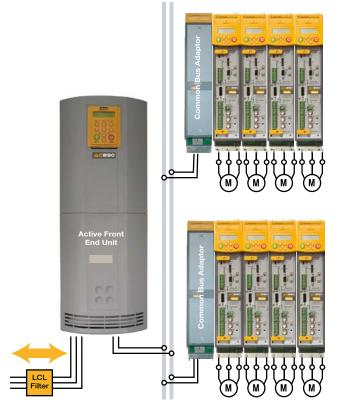
| Part Number  | Description | Suitable for    |
|--------------|-------------|-----------------|
| BD467732U002 | Blank Cavar | AC890 Frame B-D |
| LA500326U001 | Blank Cover | AC890 Frame E-J |

### Cables

| Model             | Description   |
|-------------------|---|
| 8905/USBCL1/00    | USB programming cable for AC890/AC890PX             |
| 8905/FWCBL200/00  | FireWire cable 200 mm (B frame to B, C, D frame)    |
| 8905/FWCBL280/00  | FireWire cable 280 mm (C, D frame to B, C, D frame) |
| 8905/FWCBL1000/00 | FireWire cable 1000 mm (Rack to rack)               |
| 8905/FWCBL4500/00 | FireWire cable 4.5 m (Rack to rack to enclosure)    |
| CM471585U001      | Drive to LA471585 module cable, 1 meter             |
| CM471585U002      | Drive to LA471585 module cable, 2 meter             |
| CM471585U003      | Drive to LA471585 module cable, 3 meter             |
| CM471592          | Extended LA471585 to LA471585 cable, 2 m            |

### Common Bus System

| Model                   | Description                                 |
|-------------------------|---|
| BH465850                | 1 meter DC Rail/Bus Bar, copper 140A        |
| BC465938U200            | Insulator for DC bus bars 200mm             |
| BA469216                | 1 meter Grounding bus bar                   |
| 890CA/5/0050B/N/00/N/EN | Common bus adapter, 50A, w/bus capacitors   |
| 890CA/5/0080B/N/00/N/EN | Common bus adapter, 80A, w/o bus capacitors |



Example of a common bus system using multiple AC890 CD units with a single AC890 AFE. Bus bar connects 4 drives together with Common Bus Adapter, which connects additional rows of drives to main DC bus. The common bus adapter includes the necessary fuses.



### **Options** AC890/890PX Series

Communication Interfaces



| Ethernet/IP (8903/IP/00   | 0)  |
|---|---|
| Supported Protocols   | Ethernet IP, Level 2 I/O Server CIP   |
| Communication speed   | 10/100Mbits/s   |
| Station Address   | By DSE software via RTNX protocol   |
| Connection support  | 4 class 1 (cyclic I/O data transfer), 16 class 3 (explicit messaging)   |
| Interface   | RJ45  |
| Suitable for Drives   | AC890/AC890PX version 3.2+  |
| Modbus/TCP (8903/IM   | /00)  |
| Communication speed   | 10/100Mbits/s   |
| Station Address   | By DSE software via RTNX protocol   |
| Connection support  | Up to 4 simultaneous connections  |
| Interface   | RJ45  |
| Suitable for Drives   | AC890/AC890PX version 3.2+  |
| EtherCAT (8903/CT/00)   |   |
| Supported Protocols   | CANopen over EtherCAT (CoE)   |
| Communication speed   | 100M bits/s   |
| Features  | DS301 compliant, EMCY support   |
| Interface   | RJ45 in/RJ45 out  |
| Suitable for Drives   | AC890/AC890PX version 3.7+  |
| DeviceNet (8903/DN/00   | 0(  |
| Supported Protocols   | Supports the group 2 only slave subset of the DeviceNet protocol  |
| Supported Messages  | Polled I/O, Cyclic Outputs, Change of State (COS), Explicit Messaging   |
| Communication Speed   | 125K, 250K et 500K bits/s   |
|   |   |
| Station Address (MACID)   | DIP switch or software setting of station address and network speed   |
| Station Address (MACID)<br>Interface  | DIP switch or software setting of station address and network speed<br>5-position removeable terminal strip   |
|   |   |
| Interface   | 5-position removeable terminal strip<br>AC890/AC890PX version 1.9+  |
| Interface<br>Suitable for Drives  | 5-position removeable terminal strip<br>AC890/AC890PX version 1.9+  |
| Interface<br>Suitable for Drives<br>ControlNet (8903/CN/0   | 5-position removeable terminal strip<br>AC890/AC890PX version 1.9+<br>0)  |
| Interface<br>Suitable for Drives<br>ControlNet (8903/CN/0<br>Supported Messages   | 5-position removeable terminal strip<br>AC890/AC890PX version 1.9+<br>0)<br>Polled I/O  |
| Interface<br>Suitable for Drives<br>ControlNet (8903/CN/0<br>Supported Messages<br>Station Address  | 5-position removeable terminal strip<br>AC890/AC890PX version 1.9+<br>0)<br>Polled I/O<br>Selectable by DSE software or hardware switches   |
| Interface<br>Suitable for Drives<br>ControlNet (8903/CN/0<br>Supported Messages<br>Station Address<br>Data capacity   | 5-position removeable terminal strip<br>AC890/AC890PX version 1.9+<br><b>0)</b><br>Polled I/O<br>Selectable by DSE software or hardware switches<br>Up to 504 bytes of producer data and 504 bytes of consumer data   |
| Interface<br>Suitable for Drives<br>ControlNet (8903/CN/0<br>Supported Messages<br>Station Address<br>Data capacity<br>Interface  | 5-position removeable terminal strip<br>AC890/AC890PX version 1.9+<br><b>O)</b><br>Polled I/O<br>Selectable by DSE software or hardware switches<br>Up to 504 bytes of producer data and 504 bytes of consumer data<br>2 Co-axial RG-6 connectors (channel A, B), RJ45 network access port<br>AC890/AC890PX version 1.4+  |
| Interface<br>Suitable for Drives<br>ControlNet (8903/CN/0<br>Supported Messages<br>Station Address<br>Data capacity<br>Interface<br>Suitable for Drives   | 5-position removeable terminal strip<br>AC890/AC890PX version 1.9+<br><b>O)</b><br>Polled I/O<br>Selectable by DSE software or hardware switches<br>Up to 504 bytes of producer data and 504 bytes of consumer data<br>2 Co-axial RG-6 connectors (channel A, B), RJ45 network access port<br>AC890/AC890PX version 1.4+  |
| Interface<br>Suitable for Drives<br>ControlNet (8903/CN/0<br>Supported Messages<br>Station Address<br>Data capacity<br>Interface<br>Suitable for Drives<br>Profinet/IO (8903/PN/0   | 5-position removeable terminal strip<br>AC890/AC890PX version 1.9+<br><b>0)</b><br>Polled I/O<br>Selectable by DSE software or hardware switches<br>Up to 504 bytes of producer data and 504 bytes of consumer data<br>2 Co-axial RG-6 connectors (channel A, B), RJ45 network access port<br>AC890/AC890PX version 1.4+<br><b>0)</b>   |
| Interface<br>Suitable for Drives<br>ControlNet (8903/CN/0<br>Supported Messages<br>Station Address<br>Data capacity<br>Interface<br>Suitable for Drives<br>Profinet/IO (8903/PN/0<br>Supported Protocols  | 5-position removeable terminal strip<br>AC890/AC890PX version 1.9+<br><b>0)</b><br>Polled I/O<br>Selectable by DSE software or hardware switches<br>Up to 504 bytes of producer data and 504 bytes of consumer data<br>2 Co-axial RG-6 connectors (channel A, B), RJ45 network access port<br>AC890/AC890PX version 1.4+<br><b>0)</b><br>Profinet I/O Real-time (RT) Protocol   |
| Interface<br>Suitable for Drives<br>ControlNet (8903/CN/0<br>Supported Messages<br>Station Address<br>Data capacity<br>Interface<br>Suitable for Drives<br>Profinet/IO (8903/PN/0<br>Supported Protocols<br>Communication speed                         | 5-position removeable terminal strip<br>AC890/AC890PX version 1.9+<br><b>O</b> )<br>Polled I/O<br>Selectable by DSE software or hardware switches<br>Up to 504 bytes of producer data and 504 bytes of consumer data<br>2 Co-axial RG-6 connectors (channel A, B), RJ45 network access port<br>AC890/AC890PX version 1.4+<br><b>O</b> )<br>Profinet I/O Real-time (RT) Protocol<br>100Mbits/s                                       |
| Interface<br>Suitable for Drives<br>ControlNet (8903/CN/0<br>Supported Messages<br>Station Address<br>Data capacity<br>Interface<br>Suitable for Drives<br>Profinet/IO (8903/PN/0<br>Supported Protocols<br>Communication speed<br>Station Address (IP) | 5-position removeable terminal strip<br>AC890/AC890PX version 1.9+<br><b>O</b><br>Polled I/O<br>Selectable by DSE software or hardware switches<br>Up to 504 bytes of producer data and 504 bytes of consumer data<br>2 Co-axial RG-6 connectors (channel A, B), RJ45 network access port<br>AC890/AC890PX version 1.4+<br><b>O</b><br>Profinet I/O Real-time (RT) Protocol<br>100Mbits/s<br>Software setting of IP address via DSE |



Plug-in Design for easy field installation of all communications options, or order factory installation... your choice!



## **Options** AC890/890PX Series Communication Interfaces











| Peer to Peer (8903/SP/00) |  |  |  |
|---------------------------|--|--|--|
| Supported Protocols       | Peer to peer data exchange with other AC890/AC890PX drives                             |  |  |
| Communications Speed      | Up to 1Mbits/s selectable by DIP switch  |  |  |
| Station Address           | DIP switch   |  |  |
| Interface                 | 5-position removable terminal strip  |  |  |
| Suitable for Drives       | AC890/AC890PX version 3.3+   |  |  |
| FireWire IEEE 1394 (89    | 02/FA/00)  |  |  |
| Communication Supported   | Peer-to-Peer communication between drives via IEEE1394 standard                        |  |  |
| Communication Speed       | Up to 400 MBaud  |  |  |
| LA471480                  | Firewire Repeater Kit - includes 100 ft. CAT5 cable                                    |  |  |
| Interface                 | 3 IEEE1394a Firewire ports, removable terminal strip for 24V power input               |  |  |
| Suitable for Drives       | All AC890/AC890PX  |  |  |
| RS485/Modbus (8903/F      | RS/00)   |  |  |
| Supported Protocols       | Slave Modbus RTU   |  |  |
| Communication Speed       | 1200 to 115200 bits/second   |  |  |
| Interface                 | RS485 2 wire   |  |  |
| Station Address           | Selectable via software  |  |  |
| Suitable for Drives       | AC890/AC890PX version 3.7+   |  |  |
| CANopen (8903/CB/00)      |  |  |  |
| Profile                   | DS402  |  |  |
| Supported Messages        | SDO, PDO, NMT, SYNC  |  |  |
| Communication Speed       | 20K, 50K, 125K, 250K, 500K, 1Mbits/s selectable by software or DIP switch set-<br>ting |  |  |
| Station Address           | DIP switch or software setting of station address                                      |  |  |
| Interface                 | 5-position removable terminal strip  |  |  |
| Suitable for Drives       | AC890/AC890PX version 1.3+   |  |  |
| Profibus-DP (8903/PB/     | 00)  |  |  |
| Supported Protocols       | Profibus-DP ; Demand Data and Data Exchange  |  |  |
| Communication Speed       | Up to 12M bits/s selected by the master  |  |  |
| Station Address           | DIP switch or software setting of station address                                      |  |  |
| Interface                 | 9-pin D-sub connector  |  |  |
| Suitable for Drives       | AC890/AC890PX version 1.4+   |  |  |

Note: Part numbers above refer to option cards provided loose. To order an option card factory installed in a drive, change the last two digits from "00" to "FF".



2 rue René Laennec 51500 Taissy France Fax: 03 26 85 19 08, Tel : 03 26 82 49 29



## **Options** AC890/890PX Series Feedback cards

## 8902/RE/00 - Resolver

The 8902/RE resolver speed feedback option allows the resolver to be connected directly to the drive to provide highly accurate speed feedback measurement. Contains a arrier output signal to power the resolver.

| Part Number   | Description                                      |
|---------------|--|
| 8902/RE/00/00 | Optional Resolver feedback card                  |
| 8902/RE/00/FF | Optional Resolver feedback factory-<br>installed |





## Features

| Maximum Speed          | Up to 50,000 RPM<br>(with 2 pole resolver)          |  |  |
|------------------------|---|--|--|
| Carrier Output Signal  | 7V rms, 8kHz  |  |  |
| Maximum Carrier Supply | 70mA rms  |  |  |
| Maximum Input Voltage  | ±12V peak   |  |  |
| Accuracy               | < 5 minutes   |  |  |
| Resolution             | Equivalent to 16 bits in one revolution of resolver |  |  |
| Inputs                 | Differential inputs Zin ~2 k $\Omega$               |  |  |
| Maximum Input Voltage  | 12V peak  |  |  |

## 8902/M1/00 - Sin/Cos Encoder

The Sin/Cos Registration Option allow 1Volt peak-to-peak Sin/Cos encoders to be connected directly to the motor controller to provide highly accurate speed feedback measurement and registration. It may be used in conjunction with 8903/M1 for systems requiring two simultaneous encoder inputs. See page 72 for more information.

| Part Number   | Description                                     |  |
|---------------|---|--|
| 8902/M1/00/00 | Optional encoder feedback card                  |  |
| 8902/M1/00/FF | Optional encoder f/b card factory-<br>installed |  |

## Features

| Maximum Pulse Rate   | 250kHz   |
|----------------------|--|
| Receiver Impedance   | 120Ω   |
| Input Format         | 2 differential 1V p-p signals<br>in quadrature |
| Encoder Supply       | 250mA maximum load                             |
| Supply Voltage       | 5V/10V adjustable                              |
| Terminal Type        | 15 pin D-Sub connector                         |
| Maximum Cable Length | 150m shielded cable                            |
| Serial Protocol      | Endat 2.1                                      |

## 8902/EQ/00 - HTTL Encoder

The HTTL 8902/EQ speed feedback option allows incremental encoders to be connected directly to the drive to provide highly accurate speed feedback measurement. Supplies variable voltage isolated encoder power supply.

| Part Number   | Description                           |  |  |
|---------------|---------------------------------------|--|--|
| 8902/EQ/00/00 | Optional HTTL incremental encoder     |  |  |
| 8902/EQ/00/FF | Option HTTL encoder factory-installed |  |  |

## Features

| Maximum pulse rate         | 250kHz (differential)<br>200kHz (single ended)                                |  |  |
|----------------------------|---|--|--|
| Receiver current           | ≤10mA per channel   |  |  |
| Input Format               | Two differential channels in<br>quadrature<br>(Clock/direction or clock only) |  |  |
| Input Voltage              | ±30V (differential), 0-30V (single-<br>ended)                                 |  |  |
| Input Voltage Differential | ±30V maximum  |  |  |
| Input Voltage Threshold    | $3V \pm 1V$ (differential)<br>$8V \pm 1V$ (single-ended)                      |  |  |
| Encoder Power Supply       | Maximum load 200mA or 2W<br>Voltage adjustable 10V to 20V by<br>firmware      |  |  |



## **Options** AC890/890PX Series I/O Cards

## 8903/EP/00 - Encoder Input

The 8903/EP encoder input option allows an incremental encoder input as a reference, and provides a synthesized encoder output. The input features optically isolated differential inputs for channels A, B and Z. All inputs are compatible with RS422 and RS485 encoders, as well as encoders that provide output voltages as high as +/-30V. All decoding logic required to interface the encoder input to the drive is provided. Three non-isolated differential digital outputs are used for synthesizing an encoder output. Installed along with an 8902-EQ incremental encoder option, the board can be used to create an electronic line shaft between the reference and feedback encoders.

| Part Number   | Description                              |
|---------------|--|
| 8903/EP/00/00 | Optional Encoder Input card              |
| 8903/EP/00/FF | Optional Encoder Input factory-installed |

## 8903/AI/00 - Hi-Res Analog Input

The 8903/AI card adds a high resolution analog input to the drive. In addition to all of the features and functionality of the 8903/EP encoder option board above, the 8903/AI includes a 15 bit plus sign +/-10V analog input. This makes the drive suitable for applications, where the drive follows a precision analog speed set point from a CNC and send back to the CNC the position of the controlled axis. It provides the fast response times required for accurate position control.

| Part Number   | Description   |
|---------------|---|
| 8903/AI/00/00 | Optional High Resolution Analog Input and Encoder Input card              |
| 8903/AI/00/FF | Optional High Resolution Analog Input and Encoder Input factory-installed |



## Features

| Encoder Input                          | 8903/EP and 8903/AI   |  |  |
|--|---|--|--|
| Maximum Pulse Rate                     | 250kHz  |  |  |
| Receiver Current                       | ≤10mA per channel   |  |  |
| Input Format                           | Two differential channels in<br>quadrature, clock/dir or clock only |  |  |
| Input Voltage Range                    | ±30V (differential)<br>0-30V (single-ended) or RS422/485            |  |  |
| Input Voltage Threshold                | < 2V (differential)<br>8V ± 1V (single-ended)                       |  |  |
| Synthesized Encoder<br>Output          | 8903/EP and 8903/AI   |  |  |
| Supply Voltage                         | 30V   |  |  |
| Operating Input Supply Voltage<br>(VS) | 5V to 24V Absolute Maximum  |  |  |
| Maximum Output Frequency               | 250kHz on each output   |  |  |
| Maximum Output Current                 | ± 100mA per output  |  |  |
| Output Voltage                         | Low logic level < 3V @ 100mA High<br>logic level > VS - 4V @ 100mA  |  |  |
| Overload and short circuit duration    | Indefinite  |  |  |
| Maximum cable length *                 | 150 meters  |  |  |
| Analog Input                           | 8903/Al Only  |  |  |
| Resolution                             | 15 bits + sign  |  |  |
| Input voltage range                    | +/- 10V   |  |  |
| Input Format                           | Differential  |  |  |
| Input Impedance                        | 100k-ohm  |  |  |
| Input low pass filter                  | 3kHz  |  |  |

Plug-in Design for easy field installation of all feedback and I/O options, or order factory installation... your choice!







## 8903/M1/00, 8902/M1/00

## Description

The 8903/M1/00 and 8902/M1/00 feedback cards allow operation without external registration position, thanks to the connection of the encoder to the drive. They provide highly accurate speed feedback measurement and registration. Nevertheless registration applications are best achieved when both cards are used.

- Registration achieved **in the drive** ("High Performance" AC890 model only)
- Interpolates each encoder line with 11-bit accuracy giving 4 million counts/rev. on a 2048 line encoder
- Optional 1V input from 'Z' index pulse for use with registration
- Supplies 5V or 10V to the encoder
- Decodes Heidenhain Endat 2.1 absolute position encoders
- 4 optically isolated auxiliary digital outputs that can be used either for general purpose inputs, or for inputs from registration mark sensor (8903/M1 only)
- 3 non-isolated auxiliary digital outputs that can be either for general purpose outputs or for synthesizing an encoder output (8903/M1 only)

| Part Number | Description                                      |
|-------------|--|
| 8902/M1/00  | Slave SinCos registration                        |
| 8903/M1/00  | Master SinCos registration                       |
| 8902/M1/FF  | Slave SinCos registration factory-installed      |
| 8903/M1/FF  | Master SinCos registration factory-<br>installed |

| Approved<br>Encoders | 1V p-p       | Endat<br>2.1 | Single<br>Turn ABS | Multi-turn<br>ABS |
|----------------------|--------------|--------------|--------------------|-------------------|
| Heidenhain :         |              |              |                    |                   |
| EQN425               | $\checkmark$ | $\checkmark$ |                    | $\checkmark$      |
| ECN413               | $\checkmark$ | $\checkmark$ | $\checkmark$       |                   |
| ERN480               | $\checkmark$ |              |                    |                   |
| Stegmann :           |              |              |                    |                   |
| HG660 AKR (xxxx)S    | $\checkmark$ |              |                    |                   |
| HG660 DKR (xxxx)S    | $\checkmark$ |              |                    |                   |
| Hengstler :          |              |              |                    |                   |
| RIS58-H              | $\checkmark$ |              |                    |                   |

## Specification

### Encoder Inputs (8902/M1 and 8903/M1)

| Maximum Pulse Rate   | 250kHz   |
|----------------------|--|
| Receiver Impedance   | 120Ω   |
| Input Format         | 2 differential 1V p-p signals<br>in quadrature |
| Encoder Supply       | 250mA maximum load                             |
| Supply Voltage       | 5V/10V adjustable                              |
| Terminal Type        | 15 pin D-Sub connector                         |
| Maximum Cable Length | 150m screened cable                            |
| Serial Protocol      | Endat 2.1                                      |

### Auxiliary digital input (8903/M1 only)

| Low Logic Level<br>High Logic Level<br>Absolute Max. Input<br>Voltage | 0V to 5V relative to X63 pin 5<br>15V to 26V relative to X63 pin 5<br>30V relative to X63 pin 5                             |
|---|---|
| Input Current   | Low logic level < 1mA<br>High logic level > 3mA, < 10mA<br>Typical input at 24V :7mA  |
| Isolation withstand relative to drive chassis                         | 30V   |
| Input Safety Category   | SELV  |
| Terminal Type   | 6-way pluggable 3.5mm terminal block  |
| Maximum Cable Length  | 150m screened cable is reccomended<br>for all lengths, but essential if over 30m<br>in order to comply with EMC regulations |

### Auxiliary digital outputs (8903/M1 only)

| Input Voltage (VS)                  | 5V to 24V   |
|-------------------------------------|---|
| Maximum Input Voltage               | 30V   |
| Maximum Output Current              | ± 100mA per output  |
| Output Voltage                      | Low logic level < 3V to 100mA<br>High logic level > VS - 4V to 100mA  |
| Overload and short circuit duration | Indefinite withstand  |
| Max. Output Frequency               | 250kHz per output   |
| Terminal Type                       | 8-way pluggable 3.5mm terminal block  |
| Maximum Cable Length                | 150m screened cable is reccomended<br>for all lengths, but essential if over 30m<br>in order to comply with EMC regulations |

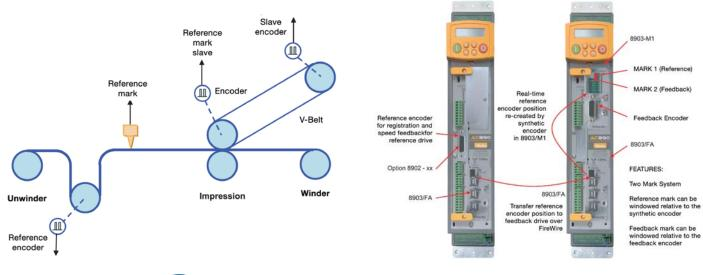




## Possible Configurations

|                             | 8902/M1 installed in slot F<br>8903/M1 not installed | 8902/M1 not installed<br>8903/M1 installed in slot A  | 8902/M1 installed in slot F<br>8903/M1 installed in slot A  |
|-----------------------------|--|---|---|
| Speed feedback<br>Encoder   | Via 8902/M1 card                                     | Via 8903/M1 card  | Via 8902/M1 card  |
| Reference Encoder<br>Signal |  | In this combination, a reference<br>encoder position would normally be<br>supplied by a FireWire option interface<br>(8903/FA)  | Supplied by 8903/M1 card  |
| Registration                | Available only using the encoder's 1V index pulse.   | Auxiliary digital inputs and the en-<br>coder's index pulse (if supplied by the<br>encoder) for registration event inputs   | Auxiliary digital inputs and the en-<br>coder's index pulse (if supplied by the<br>encoders) from both encoders are<br>available for registration event inputs  |
| Inputs/Outputs              |  | The auxiliary digital inputs are also<br>available for general purpose digital<br>inputs. Auxiliary digital inputs are also<br>for simulated pulse encoder output, or<br>for general purpose digital output | The auxiliary digital inputs are also<br>available for general purpose digital<br>inputs. Auxiliary digital inputs are also<br>for simulated pulse encoder output, or<br>for general purpose digital output |

### Example of two-mark registration





2 rue René Laennec 51500 Taissy France Fax: 03 26 85 19 08, Tel : 03 26 82 49 29

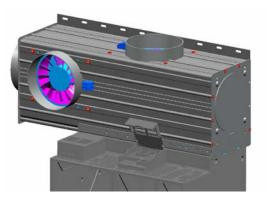


## Accessories AC890/AC890PX Series Mounting and Wiring



Building your own system enclosure? Let Parker SSD provide the necessary pre-engineered hardware to save you time and expense. Our installation kits and components come with guaranteed compatibility with the AC890 drives. All from a single source: Parker SSD Drives.

## Ventilation Components





AC890 air ducting components make easy work of cabinet building when force ventilation is to be used. The exhaust duct, supplied in 1 meter sections, is mounted to the top of the AC890 heatsinks and includes a 190 CFM fan. This arrangement provides a very effective means of cooling by drawing air directly through the drives' heat sinks and out of the air outlets which can be flex-ducted out of the cabinet. See part numbers in table to right.

## LA471585 I/O Terminal Interface



The I/O Terminal Interface Module saves time and provides for a clean panel layout when used with the SSD AC890 series drive. The module is mounted on DIN rail and connected to the X12, X13, X14, and X15 I/O connectors on the AC890. With this module, 15 I/O points are accessible through push-type terminals, eliminating the need for a screwdriver and any concerns about loose wiring. For multi-drive systems, the interface modules can be mounted side by side, and with the included keyed jumper, will share Coast Stop and Program Stop commands from the lead drive, as well as the 24VDC auxiliary supply. If modules are not to be mounted directly adjacent, there is an optional 2 meter bus jumper cable available.

Parker SSD Drives also offers pre-made cables in three lengths for easy connection to the AC890 drive. See part numbers in table below.

| Dout Number     | Description   |
|-----------------|---|
| Part Number     | Description   |
| LA468430U003    | Installation kit for 890CS/CA   |
| LA468430U103    | Installation kit for 890CD, Frames B-D  |
| LA468430U203    | Installation kit for 890SD, Frames B-D  |
| 8905/DUCTKIT/00 | Ventilation duct kit, 1 meter exhaust duct, one<br>190 CFM fan kit. Frame B-D           |
| 8905/DUCTFAN/00 | Ventilation duct fan, 190 CFM, with flange (additional or replacement fan for duct kit) |
| LA466717U004    | Exhaust duct kit, Frame E   |
| LA466717U003    | Exhaust duct kit, Frame F   |
| CI465892U008    | Shield Grounding Clamp 8 mm (One included with drive)                                   |
| CI465892U014    | Shield Grounding Clamp 14 mm  |
| CI465892U020    | Shield Grounding Clamp 20 mm  |
| CI468595U015    | Dsub-15 pin to discrete terminal strip (in shell)                                       |
| VM15            | Breakout Module - Dsub 15 to DIN rail terminal strip                                    |
| LA471585        | I/O terminal interface module, DIN rail mount   |



## **Options** AC890/890PX Series Dynamic Braking Kit

| D/             | B Kit include | es resistor, ove | erload, protect | tive cage, and | d enclosure t | op or panel | mounting              |
|----------------|---------------|------------------|-----------------|----------------|---------------|-------------|-----------------------|
| Part Number    | Voltage       | HP - CT          | HP - VT         | Ohms           | Amps          | Watts       | Dimensions (in) LxWxH |
| AC890SD Models |               |                  |                 |                |               |             |                       |
| LA471355       |               | 1                |                 | 200            | 0.71          | 100         | 6.5x1x1.6             |
| LA471356       |               | 2                |                 | 100            | 1             | 100         | 6.5x1x1.6             |
| LA471358       | 230           | 3                |                 | 56             | 1.89          | 200         | 6.5x1.2x2.4           |
| LA471385       |               | 5, 7.5           | 10              | 25             | 3.9           | 380         | 13.5x4x5              |
| LA471386       |               | 10               | 15              | 15             | 5             | 375         | 13.5x4x5              |
| LA471353       |               | 1                |                 | 500            | 0.35          | 60          | 4x1x1.6               |
| LA471355       |               | 2                |                 | 200            | 0.71          | 100         | 6.5x1x1.6             |
| LA471355       |               | 3                |                 | 200            | 0.71          | 100         | 6.5x1x1.6             |
| LA471356       |               | 5                |                 | 100            | 1             | 100         | 6.5x1x1.6             |
| LA471357       |               | 7.5              |                 | 100            | 1.42          | 200         | 6.5x1.2x2.4           |
| LA471358       |               | 10               |                 | 56             | 1.89          | 200         | 6.5x1.2x2.4           |
| LA471359       |               | 15               |                 | 56             | 2.99          | 500         | 13.2x1.2x2.4          |
| LA471361       |               | 20               |                 | 30             | 5             | 750         | 13.5x7x5              |
| LA471362       |               | 30               |                 | 25             | 5.5           | 756         | 13.5x7x5              |
| LA471350       |               | 40               |                 | 22.5           | 7.1           | 1134        | 13.5x10x5             |
| LA471364       |               | 50               | 60              | 18             | 7.9           | 1123        | 13.5x10x5             |
| LA471365       | 460           | 60               | 75              | 15             | 8.7           | 1135        | 13.5x10x5             |
| LA471367       |               | 75               | 100             | 8              | 13.7          | 1502        | 13.5x13x5             |
| LA471367       |               | 100              | 125             | 8              | 13.7          | 1502        | 13.5x13x5             |
| LA471369       |               | 125              | 150             | 6              | 19.4          | 2258        | 13.5x10x5             |
| LA471369       |               | 150              |                 | 6              | 19.4          | 2258        | 13.5x10x5             |
| LA471370       |               | 200              | 250             | 3              | 39            | 4563        | 20x18x10              |
| LA471372       |               | 250              | 300             | 2.25           | 45            | 4556        | 20x18x10              |
| LA471372       |               | 300              | 350             | 2.25           | 45            | 4556        | 20x18x10              |
| LA471375       |               | 350              | 400             | 1.5            | 55            | 4538        | 20x18x10              |
| LA471375       |               | 400              | 450             | 1.5            | 55            | 4538        | 20x18x10              |
| LA471375       |               | 450              | 500             | 1.5            | 55            | 4538        | 20x18x10              |
| LA471376       |               | 500              | 550             | 1.2            | 61            | 4465        | 20x18x10              |
| AC890CS Module |               |                  |                 |                |               |             |                       |
| LA471377       |               | 10               |                 | 20             | 4.3           | 370         | 13.5x4x5              |
| LA471378       | 230           | 20               |                 | 10             | 8.7           | 757         | 13.5x7x5              |
| LA471379       | 230           | 40               |                 | 6              | 13.7          | 1126        | 13.5x10x5             |
| LA471380       |               | 60               |                 | 4              | 19.4          | 1505        | 13.5x13x5             |
| LA471349       |               | 25               |                 | 40             | 4.3           | 740         | 13.5x7x5              |
| LA471350       | 460           | 45               |                 | 22.5           | 7.1           | 1134        | 13.5x10x5             |
| LA471351       | 460           | 90               |                 | 12             | 11            | 1505        | 13.5x13x5             |
| LA471352       |               | 135              |                 | 9              | 15.8          | 2247        | 13.5x10x7.5           |

\*NEMA ICS 3-301.62 Dynamic braking stop option. Minimum 100% full load torque from base speed with 6x motor inertia, and 4 stops per hour.



## **Application Profile**

Energy Savings - Pump applications

## Pumping station retrofit reduces energy costs by replacing eddy current clutch

## Summary

The wastewater treatment plant in Rock Hill, South Carolina turned to Parker SSD Drives when it needed to reduce energy and replace an obsolete eddy current clutch system on three 200 HP waste water lift pumps. By connecting the motors directly to the pumps, engineers were able to remove the obsolete and troublesome clutch systems which had been controlling the flow of waste water.

AC890PX High Power Modular Systems Drives were installed in bottom entry configuration to provide standalone control of the pumps. The integrated line reactors also removed the need for expensive additional harmonic filters to be installed.

In addition to providing significant energy savings, the AC890PX installation has also reduced the overall maintenance costs of the system by reducing the mechanical stresses of the pumps during starting.



## Benefits

- Significant reduction in energy consumption
- Efficient speed control of pump drive motors
- Reduced wear and tear of mechanical components
- Reduced maintenance and increased system availability
- Integrated 3% line reactor removing the need for additional filtering

## Parker SSD Drives Solution



## AC890PX High Power Modular Drive

- High power ratings, can be configured for systems requiring 1MW and above
- Plug-in power modules for easy replacement
- Top or bottom cable entry provides flexibility in siting
- Available in 12 pulse, 18 pulse and AFE configurations
- Available in 400 VAC, 460 VAC, 575 VAC, and 690 VAC models

### Worldwide Support

- Air-freightable plug-in power modules for improved availability and support
- Configurable to meet local requirements



# Software Tools

### For All Drives with communications

## Drive System Explorer Software

DSE is the programming, monitoring and diagnostic software platform for SSD drives. Thanks to the on-line help, users can achieve the optimum drive configuration without the need to navigate through complicated parameter menus. Advanced programming is carried out through a set of pre-engineered templates in order to create the required configuration. It is possible to monitor every parameter of the drive either as a digital value or as a function in the "chart recorder" during normal operation.

While the drive is in running mode the oscilloscope function allows "on-line" monitoring of selected parameters and the recording of trends. Using straightforward block programming, DSE allows the user to create, parameterize and configure user defined applications thanks to function blocks dedicated to speed control, inputs, outputs, ramps, winder functions, PID, diameter calculator, and more. Groups of function blocks can be combined into macros for more complex programs.

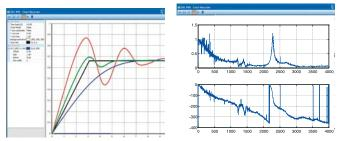
There are three levels of DSE software available.

- DSE Lite is provided as a free download, and is a fully functional package for drive programming, configuration, status monitoring, and diagnosis.
- DSE Development software adds the capability to create and edit projects using AC890 with Firewire communications.
- DSE Runtime allows the user to edit projects using AC890 with Firewire communications, but not create new ones. For users of DSD software who wish to migrate to the DSE platform, we offer upgrade packages for both development and

## System Requirements

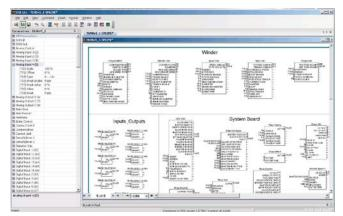
runtime versions of that product.

- Windows Vista<sup>®</sup> or Windows<sup>®</sup> XP, Home or Professional Edition operating system
- 100Mb of free hard disk space
- USB port for connecting to an AC890 or AC890PX drive
- Serial port for connecting to AC650V, AC690+, DC590+, or legacy drives.



Real-time data acquisition and oscilloscope functions





Function block configuration



Chart recorder function

## Drive System Designer (DSD)

DSD software is a package used to configure LINK systems. It employs a graphical interface and configurable function blocks that offer unlimited, interconnectable control schemes to create the desired configuration. Starting from a simple diagram of the line, machine, or process, the user can set the various parameters (line speed, tension, etc.) and functions (winder, taper, dancer, etc.) for each motor.

| Part Number       | Description   |
|-------------------|---|
| DSE-Lite          | DSE Lite software (single axis) + USB cable*              |
| 8906-DSEDEV-00    | DSE Development software + USB cable                      |
| 8906-DSERUN-00    | DSE Runtime/Maintenance + USB cable                       |
| 8906-DSEDEVUPG-00 | DSD Development to DSE Development<br>Upgrade + USB cable |
| 8906-DSERUNUPG-00 | DSD Runtime to DSE Runtime Upgrade<br>+ USB cable         |
| DSD-DEV           | LINK Development  |
| DSD-RUN           | LINK DSD Runtime  |

 $^{\ast}$  DSE Lite may also be downloaded free of charge

## **EMC** Filters

### for AC and DC Drives

## Description

A range of pre-selected EMC (Electromagnetic Compatibility)/RFI (Radio Frequency Interference) Filters are available, suitable for all drives. These filters are a cost effective and easily implemented solution for the abatement of EMC in order to meet certain directives. Installation of the drive must be in accordance with the installation guidelines in the product manual.

Filters described as "footprint" type are designed to save panel space by mounting behind the drive. Filters described as "bookshelf" are designed for mounting compatibility and integration with the AC890 series frames B - D.



Drive mounted on a "footprint" filter

## Ordering

| Part Number  | Rating | Туре      | Description  |
|--------------|--------|-----------|--|
| CO467842U105 | 105A   | Footprint | Filter for Frame E AC890SD Drive                                 |
| CO467842U215 | 215A   | Footprint | Filter for Frame F AC890SD Drive                                 |
| CO467843U340 | 340A   | External  | Filter for Frame G, H or J AC890SD Drive                         |
| CO469330     | 54A    | Bookshelf | Filter for Frame B AC890CS (Dimensions: See AC890 Frame C pg 56) |
| CO469331     | 162A   | Bookshelf | Filter for Frame D AC890CS (Dimensions: See AC890 Frame D pg 56) |



2 rue René Laennec 51500 Taissy France Fax: 03 26 85 19 08, Tel : 03 26 82 49 29



## Three phase reactors

for AC Drives

## Description

Parker's range of reactors have been especially selected to match the requirements of the Parker AC drive range and can be used on either the input or output sides of the drive. They are used to add inductance to reduce the harmonic content of the supply current. A reactor installed in the drive output limits the capacitive current when motor cable runs in excess of 50m are used. It prevents overcurrent trips and temperature rise of the motor. In addition to helping with compliance with IEEE 519 there are other benefits to using line/load reactors including:

- Increased drive system reliability
- Reduced harmonics / surge currents
- Reduced motor noise and temperature
- Improved true power factor

## Ordering

| Part Number | Line Voltage | Current | Drive HP (CT) | Impedance |
|-------------|--------------|---------|---------------|-----------|
| CO470653    |              | 4A      | 1             | 3mH       |
| CO353011    |              | 8A      | 1.5 / 2       | 1.5mH     |
| CO470638    |              | 12A     | 3             | 1.25mH    |
| CO353012    |              | 18A     | 5             | 0.8mH     |
| CO353013    |              | 25A     | 7.5           | 0.5mH     |
| CO353014    | 000          | 35A     | 10            | 0.4mH     |
| CO353015    | 230          | 45A     | 15            | 0.3mH     |
| CO353016    |              | 55A     | 20            | 0.25mH    |
| CO353017    |              | 80A     | 25 / 30       | 0.20mH    |
| CO470654    |              | 100A    | 40            | 0.15mH    |
| CO353018    |              | 130A    | 50            | 0.1mH     |
| CO470058    |              | 160A    | 60            | 0.075mH   |
| CO470650    |              | 2A      | 1             | 12mH      |
| CO470651    |              | 4A      | 2             | 6.5mH     |
| CO352782    |              | 8A      | 3             | 5mH       |
| CO470652    |              | 8A      | 5             | 3mH       |
| CO352783    |              | 12A     | 7.5           | 2.5mH     |
| CO352785    |              | 18A     | 10            | 1.5mH     |
| CO352786    |              | 25A     | 15            | 1.2mH     |
| CO352901    |              | 35A     | 20 / 25       | 0.8mH     |
| CO352902    |              | 45A     | 30            | 0.7mH     |
| CO352903    | 460          | 55A     | 40            | 0.5mH     |
| CO352904    | 400          | 80A     | 50 / 60       | 0.4mH     |
| CO352905    |              | 100A    | 75            | 0.3mH     |
| CO352906    |              | 130A    | 100           | 0.3mH     |
| CO470057    |              | 160A    | 125           | 0.15mH    |
| CO470045    |              | 200A    | 150           | 0.11mH    |
| CO470046    |              | 250A    | 200           | 0.09mH    |
| CO470047    |              | 320A    | 250           | 0.075mH   |
| CO470048    |              | 400A    | 300           | 0.06mH    |
| CO470049    |              | 500A    | 350 / 400     | 0.05mH    |
| CO470050    |              | 600A    | 500           | 0.04mH    |







## **Grid Tie Inverters**

for Renewable Energy

## Description

One of the most important processes in any photovoltaic (PV) solar installation is the efficient conversion of energy generated by the arrays to a form that is compatible with the power grid. Parker SSD offers competitive solutions for every phase of solar energy - from a stand-alone grid tie inverter to a complete site-ready central station with battery storage. The combination of a highly efficient IGBT inverter design and MPP tracking makes for an energy recovery system that helps you squeeze the most out of each hour of sunlight.

In a typical wind turbine application, the blades rotate an induction or permanent magnet generator, either directly coupled or through a gear train. The speed of the generator will vary with wind velocity. Parker SSD grid tie inverters effectively capture and smoothly distribute this newly generated power onto the power grid, synchronized to grid frequency at a constant 60 Hertz, regardless of wind velocity. Our inverter design has the ability to control the generator's torque and speed, and will optimize the loading of the generator to produce a constant output under fluctuating wind conditions. Integral harmonic filters ensure grid compliance by delivering pure sine wave power well within IEEE519 guidelines for Total Harmonic Distortion (THD). The efficiency of the inverter exceeds 98%, and provides a unity power factor. One properly sized AFE can support multiple inverters/ generators each connected to the DC bus as one common system.

Oceans represent more than 70% of the earth's surface, but until now remained a largely untapped source of renewable energy. Parker SSD is helping to commercialize wave power extraction techniques that convert the waves' inconsistent flow into stable and constant power suitable for distribution to the grid.

Parker is an innovator in the field of utility scale Energy Storage solutions. Parker SSD has partnered with the most advanced battery technology providers to supply utility scale grid-tied storage systems suitable for grid frequency stabilization, peak shaving, and VAR control. Among our successful installations is a 12 megawatt PCS with lithium ion batteries as the storage element.

## **Mobile Hardened Drives**

for Hybrid and Electric Vehicles

## Description

Based on robust IGBT power platforms, Parker manufactures Mobile Hardened Inverters and Converters for a wide range of mobile sub-systems. Applications include traction, generator APU, implement drives, export power, and auxiliary drives. Drives can be provided in heavy duty weather-tight enclosures to IP67 standards, and with automotive duty connectors to expedite installation and change-out. Air cooling, liquid cooling (water/glycol or hydraulic fluid), or an advanced 2-phase refrigerant cooling system are among the options available. Five pre-engineered frame sizes cover the wide range of common requirements, from 5 kW to 300 kW. Both AC induction and PMAC motors are compatible with these drives, and are compatible with a broad range of feedback devices. DC bus voltages through 1000 volts can be accommodated.

Motors are also available to cover the same applications and power ranges of the inverter line. Air and liquid cooled variants are offered, depending upon the size and required duty of the motor. This family also includes generators, which are an essential part of the auxiliary power unit (APU) in a series hybrid design.

Mobile electric and hybrid electric platforms require a substantial amount of energy storage, especially where engine-off operation of implements or export power is required. We provide pre-engineered mobile hardened battery racks, using a variety of standard cell types from traditional lead-acid to advanced Lithium Ion. A battery management system (BMS) ensures safety and battery longevity, and can be included in these energy storage units.

Applications such as front-end loaders, excavators, and aerial lift trucks require hydraulics for the operation of implements, satisfying anti-idling laws and the desire to reduce fuel consumption and emissions. Combining Parker's expertise in hydraulics, motors, and electronics results in an efficient and flexible solution, available from 10 kW to 100 kW.







## AC Motors Inverter and Vector Duty - Compatible with AC890, AC890PX 1 - 500 HP

## Description

Parker SSD can provide Inverter Duty and Vector Duty motors that let you get the most out of your drive. With your choice of a wide variety of frame styles, every rating includes specific features demanded by high performance drive applications.

Cast iron frames with totally enclosed non-ventilated construction are available for harsh environments, while compact laminated frame designs with forced ventilation can fit into the tightest spaces while providing 1000:1 constant torque speed range and excellent dynamic performance.

Not all motors are created equal. Don't settle for a re-rated constant speed motor for variable speed applications. All Parker SSD Inverter and Vector Duty motors are provided with insulation that is suitable for use with IGBT based PWM drives, and with 200% torque overload capability. Ask for a performance matched package every time.

### RPM AC<sup>™</sup> Product Features



The RPM AC<sup>TM</sup> series of AC motors was designed specifically for optimum inverter duty performance, and offers high performance over a wide speed range. The compact, square cross-section, laminated steel frame includes cast iron brackets with feet for maximum ruggedness and stability. The unique low inertia design allows fast acceleration and high dynamic response. And to assure long and reliable motor life, Corona-Free insulation is used on all RPM ACTM ratings.

- Unique square laminated steel frames (FL210 L440)
- Most compact, lightest weight
- · Cast iron feet and end brackets
- Wide constant HP range 4:1 to 12:1 available
- Low inertia design for faster dynamic response
- Replace DC motors with minimal mechanical issues
- Corona free insulation system
- Force ventilated open and enclosed blower cooled frames

V\*S Master™ Product Features



For applications in tougher environments, we offer V\*S Master<sup>™</sup>, featuring cast iron frame and end shields. Overload is no problem, with 200% capability for 60 seconds. Corona-Free insulation and an insulated CE bearing extend lifetime.

- Cast iron frames and end brackets
- Corona free insulation system
- 200% overload torque for 1 minute
- Three thermostats
- Constant HP to 1.5 times base speed
- Class F insulation
- Stainless steel nameplate
- Re-greaseable bearings
- TEFC ratings provide continuous full load torque from 0 to base speed
- CSA certified and UL recognized

### Available enclosures:

DPG-FV (Drip-Proof Guarded Force Ventilated) - IEC IP23/IC06. Motor cooling is provided by motor-mounted blower driven by an integrally mounted three-phase blower motor.

TEBC (Totally Enclosed Air-Over Blower-Cooled) - IEC IP44/IC416. In-line blower cooled motors incorporate unique integral air ducts in the frame, exterman to the windings. The integrally mounted, independently powered three phase blowers result in low noise levels over wide speed ranges.

TEFC (Totally Enclosed Fan-Cooled) - IEC IP44/IC411. Exterior surface cooled by external fan mounted on motor shaft.

Encoders: Motors above are available with an encoder suitable for use with Parker SSD AC drives. On some ratings, the encoder is an option, while on others it is provided as standard equipment. The standard encoder is a 1024 PPR quadrature style with mating connector. Please inquire if you have any special encoder requirements.



2 rue René Laennec 51500 Taissy France Fax: 03 26 85 19 08, Tel : 03 26 82 49 29



# Parker Permanent Magnet Servo Motors

NX Series

2 - 64 Nm (17.7 - 566 in-lb)

## Description

Parker NX brushless motors with resolver are the ideal complement to AC890 drives in applications where servo performance is needed. Their main features are as follows :

- 230 and 460 VAC Models
- Compact Size with Low Rotor Inertia
- High Torque at Zero Speed
- High Torque to Inertia Ratio
- 4, 8 and 10 Pole Zero-Cog Designs
- Resolver Feedback Standard
- Rotatable socket plugs standard
- IP64 enclosure standard

For more information, specifications, and dimensions, please refer to full line catalog HA472742, or visit our website.

## **PMAC Torque motors**

TMW Series 1200 - 22,100 Nm

## Description

Parker TMW Torque Motors are innovative direct drive solutions based on permanent magnet brushless technology. Designed with a high pole count for high torque, low speed operation, they advantageously replace traditional gearbox based systems in many applications. In addition to motoring applications, the TMW series is also an effective generator solution for applications in renewable energy, like wind and wave power. The Direct Drive advantages result in more compact, more efficient, quieter and virtually maintenance free drive systems.

The TMW series is well suited to extruder and injection molding applications. Developed in collaboration with machine builders and end-users, a number of innovative, dedicated features have been integrated into the motors, such as a generously sized, integrated thrust bearing to support back pressure from the screw, as well as specific mechanisms allowing quick and easy removal of the screw from the motor. Delivering torques up to 22,100 Nm, at speeds ranging from 50 to 500 rpm, Parker torque motors represent the perfect alternative to gearbox based systems for extruders applications of power up to 320 kW (400 HP).

For more information, specifications, and dimensions, please refer to full line catalog HA472742, or visit our website.





At Parker, we're guided by a relentless drive to help our customers become more productive and achieve higher levels of profitability by engineering the best systems for their requirements. It means looking at customer applications from many angles to find new ways to create value. Whatever the motion and control technology need, Parker has the experience, breadth of product and global reach to consistently deliver. No company knows more about motion and control technology than Parker. For further info call (800) C-PARKER



#### AEROSPACE **Key Markets**

- Aircraft engines
- Business & general aviation
- Commercial transports · Land-based weapons systems
- Military aircraft
- Missiles & launch vehicles
- Regional transports
- I Inmanned aerial vehicles

#### **Key Products**

- Flight control systems & components
- Fluid conveyance systems
- Fluid metering delivery & atomization devices
- · Fuel systems & components
- · Hydraulic systems & components
- Inert nitrogen generating systems
- · Pneumatic systems & components
- Wheels & brakes

HYDRAULICS

Key Markets

Aerospace

Agriculture

Construction machinery

Power generation & energy

Aerial lift

 Forestry Industrial machinery

• Minina

Oil & gas

Truck hydraulics

**Key Products** 

Diagnostic equipment

Hydraulic motors & pumps

Hydraulic valves & controls

· Rubber & thermoplastic hose

Tube fittings & adapters

· Quick disconnects

· Hydraulic cylinders

& accumulators

Hydraulic systems

Power take-offs

& couplings

ENGINEERING YOUR SUCCESS.



### **CLIMATE CONTROL**

- **Key Markets**
- Agriculture
- Air conditioning Food, beverage & dairy
- · Life sciences & medical
- Precision cooling
- Processing
- Transportation

#### **Key Products**

- CO<sup>2</sup> controls Electronic controllers
- Filter driers
- · Hand shut-off valves
- Hose & fittings
- · Pressure regulating valves
- Refrigerant distributors
- · Safety relief valves
- · Solenoid valves

**PNEUMATICS** 

**Key Markets** 

Aerospace

Factory automation

Life science & medical

· Packaging machinery

Transportation & automotive

Food & beverage

Machine tools

**Key Products** 

Air preparation

Grippers

Manifolds

· Compact cylinders

· Guided cylinders

· Miniature fluidics

· Rodless cylinders

Rotary actuators

Tie rod cylinders

• Pneumatic accessories

· Pneumatic actuators & grippers

Vacuum generators, cups & sensors

51

· Pneumatic valves and controls

· Field bus valve systems

Conveyor & material handling

· Thermostatic expansion valves



#### ELECTROMECHANICAL

#### **Key Markets**

- Aerospace
- Factory automation
- Food & beverage Life science & medical
- Machine tools
- Packaging machinery
- Paper machinery
- · Plastics machinery & converting
- · Primary metals
- Semiconductor & electronics
- Textile
- Wire & cable

### **Key Products**

- AC/DC drives & systems
- · Electric actuators
- Controllers
- Gantry robots
- Gearheads Human machine interfaces
- Industrial PCs Inverters
- Linear motors, slides and stages
- Precision stages
- Stepper motors
- Servo motors, drives & controls
- Structural extrusions

PROCESS CONTROL

Chemical & refining

Medical & dental

Microelectronics

Power generation

products & systems

valves & regulators

& regulators

fittings, valves & pumps

Analytical sample conditioning

· Fluoropolymer chemical delivery

· High purity gas delivery fittings,

· Instrumentation fittings, valves

· Process control manifolds

· Medium pressure fittings & valves

**Key Products** 

• Oil & gas

· Food, beverage & dairy

**Key Markets** 

#### FILTRATION **Kev Markets**

- Food & beverage
- Industrial machinery
- Life sciences
- Marine Mobile equipment
- Oil & gas
- Power generation
- Process
- Transportation

### **Key Products**

- Analytical gas generators · Compressed air & gas filters
- Condition monitoring
- Engine air, fuel & oil filtration
- & systems
- Hydraulic, lubrication & coolant filters
- · Process, chemical, water & microfiltration filters
- Nitrogen, hydrogen & zero air generators

**SEALING & SHIELDING** 

Chemical processing

· Energy, oil & gas

General industrial

Information technology

**Key Markets** 

Aerospace

Consumer

· Fluid power

Life sciences

Semiconductor

Transportation

**Key Products** 

Dynamic seals

• EMI shielding

· Elastomeric o-rings

· Extruded & precision-cut,

Homogeneous & inserted

Metal & plastic retained

elastomeric shapes

composite seals Thermal management

fabricated elastomeric seals

High temperature metal seals

Telecommunications

• Military

### FLUID & GAS HANDLING

- **Key Markets**
- Aerospace
- Agriculture
- Bulk chemical handling
- Construction machinery
- Food & beverage
- Fuel & gas delivery
- Industrial machinery
- Mobile
- Oil & das
- Transportation
- Welding

#### **Key Products**

Industrial hose

plastic fittings

& couplings

- · Brass fittings & valves
- Diagnostic equipment · Fluid conveyance systems

• PTFE & PFA hose, tubing &

Rubber & thermoplastic hose

Tube fittings & adapters

Quick disconnects

## Parker Worldwide

**AE – UAE,** Dubai Tel: +971 4 8127100 parker.me@parker.com

**AR – Argentina,** Buenos Aires Tel: +54 3327 44 4129

**AT – Austria**, Wiener Neustadt Tel: +43 (0)2622 23501-0 parker.austria@parker.com

**AT – Eastern Europe,** Wiener Neustadt Tel: +43 (0)2622 23501 900 parker.easteurope@parker.com

**AU – Australia,** Castle Hill Tel: +61 (0)2-9634 7777

**AZ – Azerbaijan,** Baku Tel: +994 50 2233 458 parker.azerbaijan@parker.com

**BE/LU – Belgium,** Nivelles Tel: +32 (0)67 280 900 parker.belgium@parker.com

**BR – Brazil,** Cachoeirinha RS Tel: +55 51 3470 9144

**BY – Belarus,** Minsk Tel: +375 17 209 9399 parker.belarus@parker.com

**CA – Canada,** Milton, Ontario Tel: +1 905 693 3000

**CH – Switzerland,** Etoy Tel: +41 (0)21 821 87 00 parker.switzerland@parker.com

**CL – Chile,** Santiago Tel: +56 2 623 1216

**CN – China,** Shanghai Tel: +86 21 2899 5000

**CZ – Czech Republic,** Klecany Tel: +420 284 083 111 parker.czechrepublic@parker.com

**DE – Germany,** Kaarst Tel: +49 (0)2131 4016 0 parker.germany@parker.com

**DK – Denmark,** Ballerup Tel: +45 43 56 04 00 parker.denmark@parker.com

**ES – Spain,** Madrid Tel: +34 902 330 001 parker.spain@parker.com

**FI – Finland,** Vantaa Tel: +358 (0)20 753 2500 parker.finland@parker.com

© 2011 Parker Hannifin Corporation. All rights reserved.



FR – France, Contamine s/Arve Tel: +33 (0)4 50 25 80 25 parker.france@parker.com

**GR – Greece,** Athens Tel: +30 210 933 6450 parker.greece@parker.com

**HK – Hong Kong** Tel: +852 2428 8008

**HU – Hungary,** Budapest Tel: +36 1 220 4155 parker.hungary@parker.com

**IE – Ireland,** Dublin Tel: +353 (0)1 466 6370 parker.ireland@parker.com

**IN – India,** Mumbai Tel: +91 22 6513 7081-85

**IT – Italy,** Corsico (MI) Tel: +39 02 45 19 21 parker.italy@parker.com

**JP – Japan,** Tokyo Tel: +81 (0)3 6408 3901

**KR – South Korea,** Seoul Tel: +82 2 559 0400

**KZ – Kazakhstan,** Almaty Tel: +7 7272 505 800 parker.easteurope@parker.com

**LV – Latvia,** Riga Tel: +371 6 745 2601 parker.latvia@parker.com

**MX – Mexico,** Apodaca Tel: +52 81 8156 6000

**MY – Malaysia,** Shah Alam Tel: +60 3 7849 0800

NL – The Netherlands, Oldenzaal Tel: +31 (0)541 585 000 parker.nl@parker.com

**NO – Norway,** Ski Tel: +47 64 91 10 00 parker.norway@parker.com

**NZ – New Zealand,** Mt Wellington Tel: +64 9 574 1744

PL – Poland, Warsaw Tel: +48 (0)22 573 24 00 parker.poland@parker.com

**PT – Portugal,** Leca da Palmeira Tel: +351 22 999 7360 parker.portugal@parker.com

Parker Hannifin Corporation SSD Drives Division 9225 Forsyth Park Dr. Charlotte, NC 28273 USA Tel: (704) 588-3246 Fax: (704) 588-3249 info.us.ssd@parker.com www.ssddrives.com/usa www.parker.com/ssd **RO – Romania,** Bucharest Tel: +40 21 252 1382 parker.romania@parker.com

**RU – Russia,** Moscow Tel: +7 495 645-2156 parker.russia@parker.com

**SE – Sweden,** Spånga Tel: +46 (0)8 59 79 50 00 parker.sweden@parker.com

**SG – Singapore** Tel: +65 6887 6300

**SK – Slovakia,** Banská Bystrica Tel: +421 484 162 252 parker.slovakia@parker.com

SL – Slovenia, Novo Mesto Tel: +386 7 337 6650 parker.slovenia@parker.com

**TH – Thailand,** Bangkok Tel: +662 717 8140

TR – Turkey, Istanbul Tel: +90 216 4997081 parker.turkey@parker.com

**TW – Taiwan,** Taipei Tel: +886 2 2298 8987

UA – Ukraine, Kiev Tel +380 44 494 2731 parker.ukraine@parker.com

**UK – United Kingdom,** Warwick Tel: +44 (0)1926 317 878 parker.uk@parker.com

**US – USA,** Cleveland Tel: +1 216 896 3000

**VE – Venezuela,** Caracas Tel: +58 212 238 5422

**ZA – South Africa,** Kempton Park Tel: +27 (0)11 961 0700 parker.southafrica@parker.com

> HA471133 Issue 2 June2011